**Public Document Pack** 

#### HEALTH AND WELLBEING BOARD - 20th JULY 2023

### ITEM 11B SUPPLEMENT - Healthy Leeds Plan refresh: update

The Healthy Leeds Plan 2023 - 2028

This page is intentionally left blank

Agenda Item 11





# The Healthy Leeds Plan 2023 - 2028







### Contents

The Healthy Leeds Plan	3	$\mathbf{O}$
Introduction	4	$\mathbf{O}$
Our City and Vision	5	$\mathbf{O}$
Our Goals	12	Ø
Population Health Infrastructure (to support delivery of our goals)	16	⊘
Identifying Our Priority Areas of Focus	22	$\mathbf{O}$
Our Plans	28	igodol
Enablers	42	$\mathbf{O}$
Plenary and Next Steps	47	$\mathbf{O}$

#### **Appendix One:**

Leeds Operational Plan -Anticipated trajectories for National Indicators

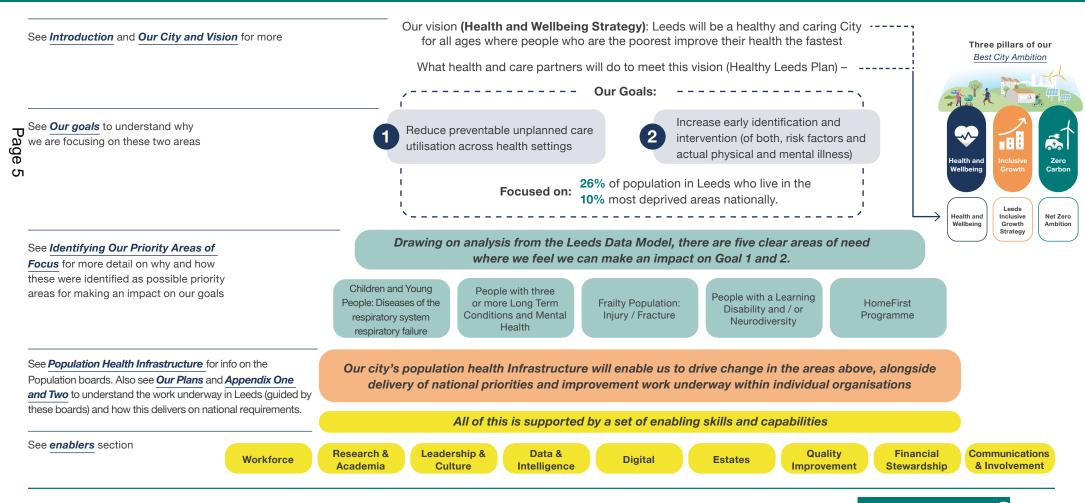
#### **Appendix Two:**

Leeds Operational Plan implementation



# **The Healthy Leeds Plan**

This document, **The Healthy Leeds Plan**, sets out the contribution of health and care partners toward achieving the vision of the Leeds Health and Wellbeing Strategy. It is intended as an iterative plan and will adapt as our population changes and our city's capabilities evolve and grow. Our summary on a page provides a visual summary of the key components that make up the plan and provides links to key sections within it.



#### **The Healthy Leeds Plan**

3



### Introduction

Our vision is for Leeds to be a healthy and caring city for all ages where people who are the poorest improve their health the fastest (Leeds Health and Wellbeing <u>Strategy</u>). The Healthy Leeds Plan sets out the health and care contribution towards achieving this vision. It describes the outcomes we want to achieve for the people of Leeds and our plans for doing so. It also outlines our five-year strategic vision, as well as setting out a detailed one-year operational plan to achieve local, regional and national priorities. In delivering our plan we will focus on equitable access, excellent experience, optimal outcomes and ensuring we get the best value from the Leeds pound (NHS Triple Aim).

The principles of our <u>Health and Care Partnership</u> underpin how we work together to deliver on our ambition and vision as set out in the Leeds Health and Wellbeing Strategy:

We start with people: working with people instead of doing things to them or for them, maximising the assets, strengths and skills of Leeds' people, communities, unpaid carers, and workforce.

We are Team Leeds: working as if we are one organisation, being kind, taking collective responsibility for and following through on what we have agreed. Difficult issues are put on the table, with a high support, high challenge attitude.

We deliver: prioritising actions over words. Using intelligence, every action focuses on what difference we will make to improving outcomes and quality and making best use of the Leeds pound. Starting with people means listening to their experiences of health and care services and acting on what matters to them. We will ensure that service changes and improvements across the city are undertaken with people at the centre and in line with what matters to them: better **communication** with people; effective **co-ordination** of health and care services; and **compassion** in the delivery of services.

To ensure the Healthy Leeds Plan addresses local needs alongside regional and national priorities, this document also represents our contribution to the West Yorkshire Integrated Care Board (ICB) Joint Forward Plan (JFP), the <u>West Yorkshire Integrated Care Strategy</u> and the NHS Long Term Plan.



## **Our City and Vision**

#### Leeds Health and Care Partnership

Leeds is a great, forward looking, northern city with strong innovation, creativity, and commitment from partners to work together to improve our population's health and wellbeing outcomes and to address health inequalities. It is a richly diverse city with people of different ages, backgrounds, cultures and beliefs working alongside each other. The Leeds Health and Care Partnership (see Fig. 1) exists to improve the health and wellbeing of the 880,000 people in our city. It operates in a city with a unique combination of assets and ways of working, which gives us a firm foundation for continuous improvement and innovation. We strive to be inclusive in our partnership, starting with people and bringing together a network of statutory and non-statutory third sector, health, local government, academic and industry partners. We also have a role beyond the boundaries of the city, by delivering services regionally and as a key partner within the West Yorkshire Health and Care Partnership (WYHCP) alongside the four other places in West Yorkshire (Bradford District and Craven, Calderdale,

Kirklees and Wakefield District). Following the principle of subsidiarity, we work together at West Yorkshire level where it makes sense to do so, where there is a challenge or concern and to share good practice.

The third sector is the collective term for the Voluntary. Community and Social Enterprise (VCSE) organisations and networks which add so much value to the lives of the people in Leeds, particularly in deprived areas and communities of interest (groups of people who have a shared identity or experiences). Leeds has a challenged but comparatively thriving *third sector* and inspiring community assets, which is a fundamental part of our integrated health and social care system. Forum Central represents this diverse sector in Leeds, as part of the Health and Care Partnership connecting third sector organisations with decision makers across health and social care. This strong third sector voice helps influence our strategy, policy and ways of working across our Population and Care Delivery Boards, Local Care Partnerships (LCPs) and the executive meetings of the West Yorkshire ICB.





In addition to our thriving third sector, Leeds has many anchor organisations within the city. These anchor organisations are an important presence as either large employers, purchasers of goods and services locally or as owners of important buildings, parks and similar assets in local communities. They include the national organisations that allow us to influence and engage national decision-making and policy for health and wellbeing. Also included are the three leading universities who, as part of the <u>Leeds Academic</u> <u>Health Partnership</u>, can help us solve some of the city's hardest health and care challenges and work with industry partners to accelerate the adoption of innovation.

Our health and care providers are equally important anchor organisations, and Leeds' <u>anchor organisations</u> are committed to providing good-quality employment, training, skills and careers for the diverse population of Leeds and the region, positively impacting some of the critical determinants of health and wellbeing. and <u>Wellbeing Strategy</u>, it also sits alongside other important strategies that will help improve the lives and wellbeing of the people of Leeds.

**Our Best City Ambition** describes the three core pillars of our city's future ambition - Health and Wellbeing, Inclusive Growth and Zero Carbon

The Leeds Inclusive Growth Strategy sets out how we can make Leeds a healthier, greener and more inclusive economy that works for everyone

The Net Zero Ambition sets out our commitment to be carbon neutral

Leeds has also committed to become a Marmot City and is working in partnership with the Institute of Health Equity to take a strategic, whole-system approach to improving health equity.

Achieving our local vision and ambition will support work taking place across West Yorkshire, and will contribute to delivering the region's <u>10 Big Ambitions</u>.

#### **Our City vision**

The Leeds Health and Wellbeing Strategy has set the vision for the city:

#### 'Leeds will be a healthy caring city for all ages, where people who are the poorest improve their health the fastest.'

We know that health and wellbeing is affected by social, economic and environmental factors beyond good healthcare. These are often referred to as the wider determinants of health and include factors such as income, education, access to green spaces and healthy food, type of employment, and housing. Inequalities in the wider determinants of health can lead to heath inequalities between different populations, and therefore addressing these wider socio-economic inequalities is a crucial part of reducing health inequalities for the people of Leeds *(The Kings Fund)*.

As such, whilst The Healthy Leeds Plan represents the critical contribution health and care organisations can make towards realising the vision of the Health Three pillars of our Best City Ambition





#### **Overview of our population trends**

Notwithstanding our strong vision and ambition, not everyone in our city experiences good health and prosperity, and we are seeing increasing and unsustainable levels of demand for health and care services. Within Leeds 26% of the population (an estimated 226,000 people) and 34% of children and young people (estimated 60,000 people aged 0-18 years) live within the 10% most deprived areas nationally (or IMD1, the lowest decile in the national Index of Multiple Deprivation). Our Joint Strategic <u>Assessment (JSA)</u> provided strong evidence that some inequalities are widening and will worsen following the COVID-19 pandemic. An overview of some of our changing population needs and characteristics as identified through our JSA can be found below.

#### Growing population in our areas of highest deprivation



- Our population has been expanding, specifically within our innercity areas which are often our most deprived communities. These communities experience our city's worse health outcomes.
- There is a 14-year life expectancy gap for women and a 12-year life expectancy gap for men between some of our most and least affluent areas of the city.
- Whilst people are living longer this is often in poorer health and with multiple long-term conditions. There has been progress in treating cancer, respiratory and heart disease but the premature mortality gap for these three areas have widened in our most deprived areas.
- Almost 175,000 people in Leeds are living in relative poverty.
- There has been a growth in in-work poverty with an estimated 74,000 working age adults across the city being from working households and living in poverty.



#### Ageing Population

# • The population aged over 50 has grown by around 30,000 over the last 20 years. This demonstrates a 12% to 17% increase in each of the 50 plus age bands.

- Future population growth is predicted to be fastest amongst the 80+ age group which is expected to see a 50% increase over the next 20 years.
- The largest concentration of older communities is found within the inner-city areas. The proportion of people living with frailty within the most deprived communities is almost three times higher than those who live in the least deprived.
- At age 65 people in Leeds can expect to live half of the rest of their life free of disability or in good health, and half of it with a disability or in poor health.

#### Population of Children and Young People growing in our most deprived areas



- The child population is growing at a faster rate than the population of Leeds as a whole, but the growth is now concentrated within secondary school-age groups. This population is growing faster in our communities most likely to experience deprivation.
- In 2021, almost 24% children were estimated to live in poverty in Leeds compared to 19% nationally. We also know that 34% of children and young people in Leeds live in the 10% most deprived areas nationally.
   In Leeds Leeds Leeds
- Between 2016 and 2021 the number of pupils who have an Education Health and Care Plan (EHCP) has more than tripled.

**Our City and Vision** 



#### Our city is increasingly diverse



- According to the latest 2021 census, the population in Leeds is predominantly white (79%), with non-white minorities representing the remaining 21% of the population. Asian people were the largest minority group in Leeds accounting for 9.7% of the population.
- Nearly 200 languages are spoken by children studying in Leeds schools.
- 63% of Black, 40% of Mixed and 36% of Asian background people living in Leeds live within IMD1 areas, making IMD1 more ethnically diverse than the Leeds average.

#### An increase in people experiencing mental health issues

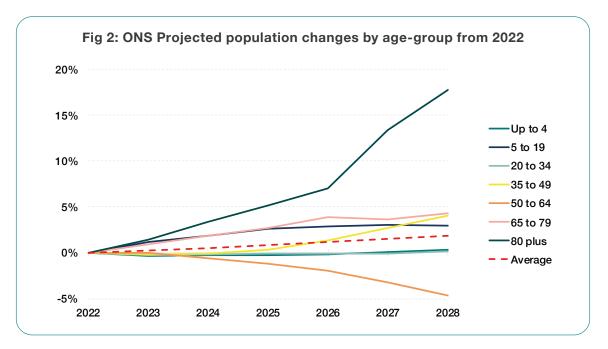


- The proportion of adults reporting mental health issues increased during the pandemic, with some groups particularly affected including young adults and women; shielding older adults; adults with pre-existing mental health conditions, and Black, Asian and ethnic minority adults
- These mental health impacts are likely to continue due to the costof-living crisis, with concerns about job security and debt levels likely to increase.
- People with severe mental illness (SMI) in England are around 5 times more likely to die prematurely than those that do not have SMI, of which Leeds has been identified as an outlier (UKSHA report).

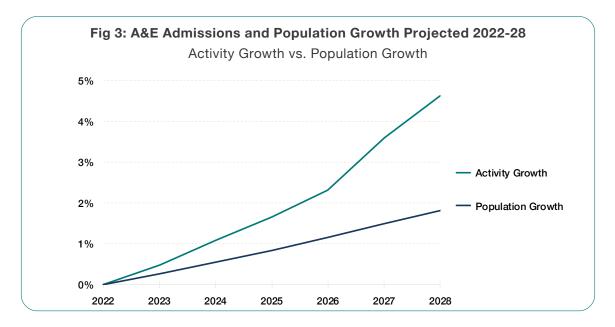
All these factors, and more, have implications for service provision and Leeds faces a number of significant challenges. The pandemic has driven up demand for health services in most areas above that which we saw before COVID-19 along with significant backlogs. An increase in more complex conditions as well as worsening health inequalities have resulted in an unsustainable growth in demand, further exacerbated by the challenges of recruiting and retaining workforce across the health and care sector. In addition, our health and care system is under significant financial pressure which has been intensified by the current financial climate and cost-ofliving-crisis.



Looking at the overall population size and agedistribution (excluding deprivation effects) provides an indication of the likely future health and care demand expected in Leeds. The Office for National Statistics (ONS) provides a forecast of the population changes from 2022 to 2028, shown in figure 2 below.



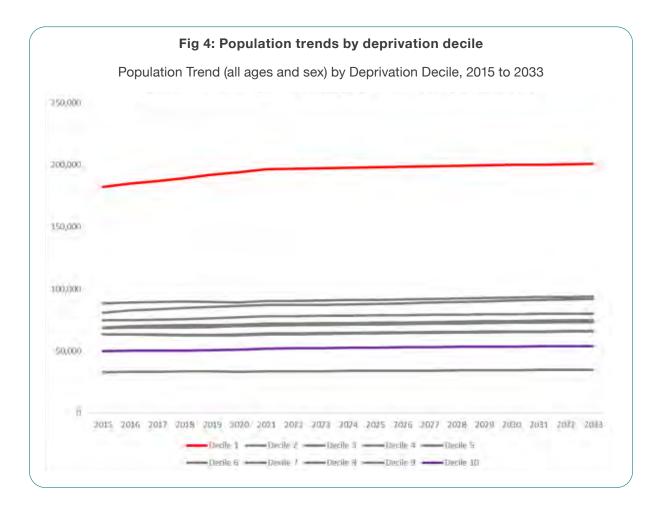
These forecasts can be combined with our existing data and insight on how much each age group currently uses health and care services and is used to create an age-weighted forecast of the average increase in healthcare demand. This is provided in figure 3 below, which shows likely changes in unplanned care utilisation (using acute admissions data).



To meet our citywide vision, given these challenges, we must start to understand and respond to future population need now. In delivering our Healthy Leeds Plan, we will apply an evidence-based, population health approach to drive innovation and deliver personcentred, integrated health and care for the people of Leeds, targeting those who need our support the most. We have also agreed as a Health and Care Partnership to focus our collective efforts toward a few specific goals to really drive change for the people of Leeds.



Forecasting data also indicates that the population within each deprivation decile is expected to grow but that IMD 1 is expected to grow the highest (see figure 4), and this is more significant within the younger age populations.







## **Our Goals**

As individual organisations within the partnership, we have priorities that we need to achieve. However, we know that only by working together will we accomplish our individual goals and deliver better outcomes for the people of Leeds. At the centre of our approach is working with people and our Team Leeds health and care workforce to support the partnership. Together we can identify ways to achieve our goals, working better together to identify areas of improvement, and ensuring people and staff feel empowered to make a difference. In developing our collective goals, we believe that...

- People will be equal partners in their care, ensuring high quality, personalised care services are delivered focusing on what matter to people – we will need to define outcome frameworks based on 'what matters to me'.
- 2. The population's health overall will move from being sicker and more dependent on services, to living, ageing, and dying well. To do this our Health and

Care Partnership will need a much clearer focus on specific goals.

- 3. For the population's health to improve equitably and for us to reduce health inequalities, our partnership will need to ensure services are more inclusive and better targeted for those who are socially and economically disadvantaged or at higher risk of poor health – our goals must include a focus on reducing inequalities.
- 4. To achieve our ambition, we will need to shift more resources into prevention and personalised, proactive care – often meaning more activity and care taking place in community settings and people's homes\* – we will develop measures of how activity levels will change.

(\*for some people with a complex physical or mental health condition, the most proactive approach is to have access to specialist care as quickly as possible, which may be delivered from hospital.)

#### Given this, the Leeds Health and Care Partnership has agreed to focus on two collective system goals:

Reduce preventable unplanned care utilisation across health settings



Increase early identification and intervention (of both, risk factors and actual physical and mental illness)



Focussing on the 26% of the population in Leeds who live in the 10% most deprived areas nationally

Taking a person centred preventative and proactive approach - working with people and staff to co-design solutions.





### The indicator to measure a reduction in preventable unplanned utilisation within Leeds consists of four parts:



Preventable unplanned utilisation refers to access or admissions to services where there was scope for earlier or different action to prevent an individual's health or wellbeing deteriorate to an extent where unplanned care services are required. Accessing the right care at the right time, in the right place is what patients, carers (paid and unpaid), families and staff have told us is important to them.

### A focus on two goals will help us drive improvements that include:

**Better outcomes for people:** Patient insight has indicated that people would prefer to access care in a planned rather than an unplanned way. Our data shows that people admitted to hospital in an unplanned way have a longer length of stay compared to those admitted in a planned way. Episodes of unplanned care can also be disruptive for other areas of life such as caring arrangements, work and education. **Better use of resources:** Within Leeds we know that a considerable amount of financial and operational resource is utilised by unplanned care. Given the current financial challenges faced by Leeds and other health systems, resources spent on prevention and early intervention are also likely to reduce costs and increase efficiency.

Addressing health inequalities: Those living in the most deprived neighbourhoods are more likely to utilise healthcare in an unplanned way and less likely to access care in a planned way. We also know from our JSA that the number of people living in IMD1 is expected to grow the fastest in the future.

National and international evidence supports this focussed approach. For example, Staten Island adopted a similar methodology:



#### Case Study

#### Staten Island Performing Provider System (PPS)

In 2014, <u>Staten Island PPS</u> (SI PPS) created an integrated network of providers to improve population health outcomes, reduce costs and reduce avoidable hospital use by 25% over five years. It is comprised of more than 75 provider organisations covering mental health, social care and community services; 22 population health practices; 20+ community organisations and 3600 primary care practitioners.

#### Approach

SI PPS model utilised a data-driven approach that focussed on a 'System of Care' methodology. The SI PPS created an advanced population health management ecosystem that monitored outcomes of care at an individual, practice and population level. The platform's geomapping and hot spotting capability made it possible to correlate geographic areas with services, health outcomes and social determinants of health. The analysis was used to understand risk factors, target interventions and measure success of various projects.

#### **Priority work programmes**

The data and insight from the analysis informs the potential programmes of work. Staten Island PPS, on an annual basis, work with people, local communities, and professionals to review the information and narrow down the potential programmes to a number of focus areas for that year, identifying and co-producing the solutions together. One area of focus was children with asthma. The data indicated that within specific geographic areas there were high numbers of children attending the Emergency Department, longer inpatient stays and much less planned activity compared to children in other areas. The programme worked with these communities to understand the root causes linked to the higher numbers of children attending unplanned services for asthma. Several solutions were identified which included home visits and working with families and children at higher risk (risk stratification of the population), family hubs within local communities and a focus on eliminating triggers such as pest and mould, including the purchasing of vacuums and mattress covers. The programme resulted in a reduction in the number of Emergency Department attendances and inpatient stays as well as a reduction in the number of lost school days.

### Overall achievements of the Staten Island PPS Model

The approach used by SI PPS has delivered significant improvements including, but not limited to:

reduction in preventable Emergency Department visits, saving \$15m

reduction in preventable mental health Emergency Department visits, saving \$6.2m

51% reduction in preventable readmissions, saving \$6.5m





The Staten Island Case Study shows how starting with a health based goal has led to numerous examples of improving outcomes and quality of life for people. The success of their paediatric asthma programme resulted in children and their families lives being less disrupted by not having to frequently attend hospital in an unplanned way.

These focussed goals will help the partnership to target resource, prioritise work and make tangible improvements in the health and wellbeing of people in Leeds, identifying and reducing areas of unmet need in a targeted and systematic way. Concentrating on areas of high cost will also support financial sustainability and allow us to invest further in the upstream, preventative areas that we want to as a system.

Analysis of preventable unplanned utilisation will help inform and understand where, as a system we need to increase early identification and intervention. Therefore, goal two and its supporting measures will be developed at a later stage during 2023/24.

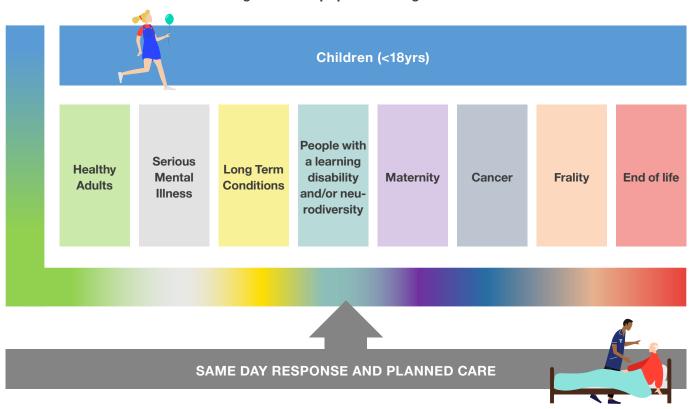


### **Population Health Infrastructure** (to support delivery of our goals)

#### The Leeds Segmentation Model

As a system we are developing robust population health infrastructure, designed to put the diverse needs of our population at the heart of everything we do and move decision-making closer to the people using our services. This infrastructure will help the Leeds Health and Care Partnership to achieve its goals.

- Within Leeds we have described the different needs of the Leeds Population using nine mutually exclusive population segments.
- Grouping people into segments of similar needs allows us to look at how we use our resources to best meet these needs.
- Everyone in Leeds fits in to only one segment at one time reducing the risk of double counting or misrepresenting changes in health outcomes over time
- This does not mean we cannot consider population needs across segments, but it does help us to understand the value and impact the partnership has on each segment.



#### Fig. 5: Leeds population segments

**Population Health Infrastructure** 



#### The Leeds Data Model

- The Leeds Data Model (LDM) is our pseudonymised, person level, linked dataset bringing together data from a range of partner organisations delivering health and care to the people of Leeds.
- The model enables us to identify specific cohorts through our population segmentation model to which we can compare service utilisation, prioritise services and help to plan existing or new services.
- The Leeds Data Model provides the system with the capability to cross reference utilisation with demographic and geographic information enabling the partnership to plan and deliver initiatives in a targeted and systematic way.
- Outputs from the Leeds data model was instrumental in the selection of our nine mutually exclusive segments.



#### **Population and Care Delivery Boards**

- A key element of the Leeds Health and Care Partnership governance structure are the nine population boards that mirror our segmentation approach.
- These boards have the responsibility for advising and guiding the Partnership on the best way to allocate NHS resources to improve value and reduce health inequalities for its defined population. They have an important role in identifying how to meet local priorities, national priorities and contribute towards narrowing the financial gap.
- In addition, two Care Delivery Boards work across all population segments to understand needs and effectiveness in two critical city-wide areas: Planned Care (elective secondary and community activity); and Same Day Response (same-day urgent and emergency services).
- Population and Care Delivery Boards are clinically led and consist of members from each organisation in our partnership. We are also establishing an approach to involving the people of Leeds in the decisions of the boards.

 Understanding the needs, health outcomes, spend, activity and contracting associated with each population is fundamental to a Boards capability to





#### **Population Outcomes Frameworks**

- Each of the Population and Care Delivery Boards have developed an Outcomes Framework, which clearly sets out what they are working to achieve for their population and how this achievement will be measured.
- Outcomes have been developed based on insight from people in Leeds as well as wider stakeholder and people engagement. Each Board has an <u>insight report</u> that summarises what people have told us about their experiences of care, and have been jointly produced with our partners through a series of *public involvement workshops*.
- Outcome frameworks continue to be reviewed and revised as further insight is received and the work of the boards evolves.
- Having clear and measurable outcomes, at a population level, enables us to track outcomes over time and develop an increasing, collective focus on how efficiently or effectively public resources are consumed across all organisations to improve health outcomes.

#### **Local Care Partnerships**

- Local Care Partnerships (LCPs) bring together a range of partners within Leeds to champion coordinated holistic person-centred care and address community priorities within the context of a wider health and wellbeing partnership.
- LCPs are central in understanding people-voice, insight and data to help inform decisions and delivery of person-centred care and have a vital role in supporting the wider partnership to achieve our system goals.
- LCPs support the Population and Care Delivery Boards, as well as the Primary Care Board, in achieving the outcomes for their population at a local level.
- The work Forum Central has undertaken with the LCP team has ensured that there is a strong Third Sector presence in all LCPs, connecting communities (both geographical and communities of interest) to local health and care partners.





#### Health Inequalities – Tackling Health Inequalities Group and Communities of Interest Network

- The Tackling Health Inequalities Group (THIG) is an expert advisory group that was established to demonstrate our commitment to achieving our Health and Wellbeing Strategy ambition that the poorest improve their health the fastest.
- THIG acts as an expert advisory group to the system providing advice, expertise and challenge to ensure we are taking effective action to reduce health inequalities ensuring a consistent approach and sharing best practice. They have helped Leeds to develop its <u>Tackling Health inequalities Toolkit</u> that provides an evidence based and community informed framework for partners to use when addressing health inequalities.
- THIG has oversight of delivering the requirements of the national <u>Core20PLUS5 (adults)</u> and the <u>Core20pLUS5 (Children and Young People)</u> programmes which are in place to inform action to reduce health inequalities at both a national and system level.

- Whilst the Population and Care Delivery Boards are accountable for addressing health in equalities for their populations, THIG has a role to ensure that the system remains focussed on the 26% most deprived population within Leeds as well as the wider communities that are seldom heard / underrepresented
- In addition, the <u>Communities of Interest Network</u> (<u>COIN</u>) helps to highlight and address the needs and challenges faced by groups and communities which experience the greatest inequalities. A key focus of the network is to understand and raise awareness of the importance of intersectionality, where people's overlapping social identities may mean they experience multiple disadvantages or discrimination.



#### Fig. 6: Leeds and the areas of the most deprived 10% nationally

English decile	Leeds pop.	% of Leeds
English top 10%	226,013	26%
2	82,285	9%
3	78,288	9%
4	35,384	4%
5	91,191	10%
6	72,545	8%
7	93,652	11%
8	66,848	8%
9	68,490	8%
10	56,036	6%

IMD2019 and October 2020 Leeds 2020 Leeds registered populations.

Copyright © (2016) Reused with the permission of NHS Digital / The Health & Social Care Information Centre. All rights reserved.

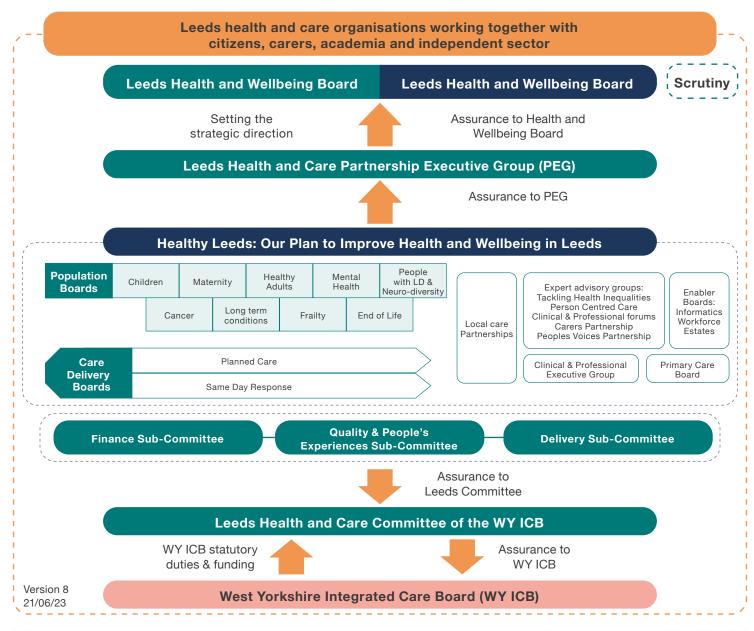
#### **Population Health Infrastructure**



Collectively, the Population Health Infrastructure forms a central part of the Leeds Health and Care Partnership Governance Structure. The Population and Care Delivery Boards bring key partners in Leeds together so that they can work collaboratively to improve the outcomes, experience and value derived from NHS spend for their defined population. They are supported by the cities expert advisory groups and enablers. Population and Care Delivery Boards provide assurance to the three sub-committees in Leeds that the city is delivering the triple aim of healthcare; improving outcomes, improving experience for people; and ensuring effective use of resource and reporting on performance against the system priorities. These three sub-committees in turn provide assurance to the Leeds Committee of the West Yorkshire Integrated Care Board and subsequently the West Yorkshire Integrated Care Board.

The Partnership Executive Group in Leeds will have oversight of the delivery of our two system goals, with support from the Delivery Sub-Committee, which will have responsibility for monitoring implementation and delivery. The Partnership Executive Group is accountable to the Health and Wellbeing Board and members include the CEOs from the NHS in Leeds, Leeds City Council and Public Health, and advocates from the 3rd sector, General Practice and Clinical Senate.

Our governance structure is illustrated below.



#### Leeds Health & Care Partnership Governance Structure



Expert Advisory Groups provide high support high challenge to the Boards in areas that are a particular priority for the system:

The Person-Centred Care Expert Advisory Group was established through a collective and system commitment to implementing the "Leeds Person Centred Principles". The role of the group is to advise, influence and support implementation of best practice for services which communicate effectively, are compassionate and are coordinated (the Leeds 3 Cs). Within Leeds we support the West Yorkshire vision for everyone to be able to access high-quality health and care services that have been codesigned to take account of lived experiences and personalised through shared decision-making. The care will be responsive to health inequalities, trauma informed, and respectfully delivered, resonating with what matters most to the individual, their family and unpaid carers, and in support of the community connecting them.

The Leeds Carers Partnership champions the needs of the estimated 61,500 unpaid carers in Leeds and aims to influence service design and delivery in response to the needs of carers. Unpaid carers are crucial both to our communities and to the sustainability of health and social care in Leeds. Without unpaid carers individuals and communities would be worse off and the NHS, social care and community services would be overwhelmed. To achieve our ambition to be the best city for health and wellbeing we need to ensure we can identify and support our unpaid carers, recognise, and value the contribution that unpaid carers make. Alongside this we need to promote unpaid carers' own health and wellbeing, putting unpaid carers at the heart of everything we do, as described within The Leeds Carers Partnership Strategy.

The Tackling Health Inequalities Group (THIG),

as described above, provides advice and expertise as well as challenge to the system to ensure we are focussing and taking actions to reduce health inequalities across Leeds. See Health Inequalities section of this plan for more detail.

The People's Voices Partnership (PVP) brings engagement and involvement leads from partner organisations together to share their work. Their common aim is to improve the way we hear the voices of local people, particularly those living with the highest health inequalities. The PVP are working together to understand what matters to people in Leeds. Projects like the Big Leeds Chat have helped senior leaders to listen directly to local people and staff from across the city. The PVP is an expert advisory panel and was instrumental in pulling together the insight reports that our Population and Care Delivery Boards use to understand what matters to the people of Leeds.

We have a number of public groups and involvement activities across the city that will help us work together with local people and staff. These groups and activities will enable us to continue listening to people and to use their feedback to shape our services. We are also committed to feeding back to people about how their stories and experiences help us to improve services in Leeds. You can read more about our work to involve people and find out how we are using feedback to shape our services on our *LHCP website*.



### **Identifying Our Priority Areas of Focus**

Measurable improvement toward our goals will be driven by the people of Leeds, clinicians, professionals and the third sector. We will use population health management approaches and local insight (at a Local Care Partnership and city level) to identify, design and implement interventions and service changes that will have the biggest impact on people's health and wellbeing. In line with the Health and Wellbeing Strategy ethos of starting with people and communities, coproduction will run through all aspects of change.

Following identification of our system goals to reduce unplanned utilisation and increase early identification, the Office of Data Analytics (ODA) has developed an initial methodology to identify areas of opportunity to improve health and wellbeing, drawing on the capability of our Leeds Data Model (LDM).

Using data from the most recent financial year (2022/2023) and focusing on unplanned emergency admission to acute and mental health services (in Leeds or nearby) for those in IMD1, the ODA identified the presenting conditions that resulted in the highest rate of unplanned care activity per capita. The age, gender, ethnicity and location profiles of these groups were then investigated in further detail to identify themes and potential relationships to population segments. For example, identifying a high rate of unplanned care due to injury and falls (as a presenting condition) led to the identification of a cluster of need within the population segment. This initial methodology (and the assumptions made) were tested within an iterative process, with assurance, validation and challenge from clinicians and Subject Matter Experts at each step.

This methodology will be improved and refined over the next year, including a broader range of metrics from Goal 1 and drawing on more powerful analytical techniques to identify further areas of opportunity. However, the data analysis has indicated several areas for Leeds to consider during 2023/24 as potential areas of focus where we can make a difference and improve outcomes for our population. These are summarised in the next section.







#### Areas for consideration

### Children and Young People: Diseases of the respiratory system respiratory failure, influenza and bronchitis

Data analysis identified that a significant number of children and young people and their families were impacted by respiratory disease, specifically within the following IMD1 areas of the city Burmantofts, Harehills and Richmond Hill; Morley and District; and Middleton and Hunslet. For these geographical areas the average length of stay is 2.5 days longer compared to the Leeds average. Through the work of the Children and Young People's Population Board and in developing our health economic approach in Leeds we know that the people aged under 18 are the fastest growing population in IMD1 and that investment in prevention for this population is important to support them in leading healthy lives in the future.

This priority sits well within the Children and Young People's Core20PLUS5 framework, which identifies Asthma as one of the five clinical areas of focus that requires accelerated improvements.



### People with three or more Long Term Conditions and Mental Health

Data analysis indicated that this cohort of people utilise a high number of non-elective bed-days, coupled with a a high prevalence of known risk factors. For example we know, through the data, that 60% of this cohort are obese and 32% are smokers. We also know, through evidence based methodologies that these conditions are likely to be amenable to improvement via person-centred, proactive care.

For this priority the specific geographical of focus under consideration are Seacroft; West Leeds; and Burmantofts, Harehills and Richmond Hill. In addition, Serious Mental Illness and multiple Long Term Conditions are plus groups within the Core20PLUS5 national programme. In addition, three of the five clinical areas identified within the Core20PLUS5 programme that require accelerated improvements, are also workstreams within the Serious Mental Illness Population Board and the Long Term Conditions Population Board.







#### Frailty Population: Injury / Fracture

Despite significant focus and investment in this area as a city data demonstrates that injuries and fractures remain a challenge for the older population in Leeds even though improvements have been seen. Analysis indicated that a large proportion of unplanned bed days were occupied by older people with an estimated average length of stay at nine days. The geographical areas within IMD 1, which are being analysed further, include Burmantofts, Harehills and Richmond Hill; York Road; and Armley. The data indicates that people living within these areas, when admitted following an injury/fall are, on average, likely to stay in hospital 5.5 days longer than people in other areas.




#### People with a Learning Disability and/or Neurodiversity

Nationally, across West Yorkshire and within Leeds, improving outcomes for people with a learning disability and / or neurodiversity is a key priority. Nationally five out of 10 people with a learning disability die before they are 65 years old compared to one in 10 of the general population and autistic people die on average 16 years earlier than the general population. The data also indicates that people of Black, Black British, African or Caribbean, mixed ethnic group and Asian or Asian British ethnicity died at a younger age in comparison to people of White ethnicity. The national LeDeR data (2021) also highlights that 49% of deaths were classified as avoidable compared to 22% for the general population. Epilepsy was the most common Long Term Condition associated with an earlier death and we know that within Leeds 88% of the learning disability and neurodivergent population have two or more health conditions and 31% have five or more health conditions.

This evidences that people in this population experience significantly worse health outcomes than other segments. For this reason, reducing premature mortality for people with a learning disability and/or who are neurodivergent is a priority for the Population Board, is one of the West Yorkshire Big 10 Ambitions, and is to be considered a system priority for Leeds.







#### **HomeFirst Programme**

Alongside these priority areas the Partnership has agreed an additional focus on improving system flow overall - which directly links to achieving goal one. Every day in Leeds thousands of people receive great care and support from dedicated health and care staff, volunteers and unpaid carers. However, there are opportunities for us to improve people's outcomes:

- Too many people spend more time in hospital than they need to
- Our short-term care in the community is provided across many different services
- Outcomes for people can vary depending on where, when and how they are supported
- · We have a high use of bed-based care
- Many older people could reduce or avoid deconditioning that has an impact on their independence and long term care needs

The HomeFirst programme (formally the Intermediate Care Programme) represents our fifth priority area for the partnership. This programme is developing and implementing a new model of intermediate care services to address the challenges described above, achieving more independent and safe outcomes for people, helping more people to stay at home, whilst improving the experience for people, unpaid carers and staff. By delivering improvements in five project areas (active recovery at home, enhanced care at home, rehab and recovery beds, transfers of care and system visibility and active leadership) it is expected to create real change for the people of Leeds, with improvement in the following areas:

- 1,700 fewer adults admitted to hospital
- •800 fewer people spending days in hospital
- •400 more people going directly home after their stay in hospital
- 1,200 people benefitting from a more rehabilitative offer in their own home
- •400 people able to get home sooner from a short-term bed
- 100 more people able to go home after their time in intermediate care

(all per year vs. a 2022 baseline)

Through the initial work of the HomeFirst Programme we know that 30% of the most deprived areas within Leeds account for 42% of intermediate care patients. On average, those patients living in IMD 1 are typically more frail and younger than the users from other deprivation deciles. People living with dementia are at least twice as likely to access intermediate care as the average person over 80 or the frailty population. Patients living with dementia have a higher re-admittance rate to hospital following discharge from Neighbourhood Teams or Community Care Beds. We also know that in Leeds people living with dementia have a disproportionate use of unplanned utilisation, particularly non-elective bed days and this is higher for those people living within IMD1.



#### **Financial Sustainability**

Leeds health and care partners will be unable to achieve its goals and deliver on the Health and Wellbeing vision if it doesn't also maintain financial stability during uncertainty post COVID-19. Our financial plans for 2023/24 are built on the premise that the city can achieve substantial in-year savings. The Leeds ICB budget has grown over recent years (by 34.5%), however spending on provision has grown even more - between 42% and 58% with our three main NHS providers in Leeds. Much of this spending has been on a recurrent basis and as such this has created an underlying deficit to the system that needs addressing. This change has three root causes:

- Through COVID-19 the NHS rightly received a lot of additional funding and this has now been withdrawn at a faster pace than the services (and staff) that were put in place;
- The pandemic has driven up demand for health services in most areas above that which we saw before COVID-19 along with significant backlogs; and
- Finally, the cost of living whether in the cost of utilities or indeed well-deserved staff pay rises has also impacted as these have not been fully covered nationally.

Therefore, a focus on our priorities as described above must not only improve outcomes and experience for people but it must also lead to a better use of resources and contribute towards closing the financial gap within the NHS, as well as considering the considerable pressures within our wider partnership such as social care and other non-statutory providers. Responsibility for closing the financial gap is owned by the Leeds Health and Care Partnership. It is important that financial decisions are made in line with our system strategy and that a collective feeling of financial stewardship is fostered within the system, particularly within our Population and Care Delivery Boards, to support Leeds in reaching financial sustainability.

With this aim our Population and Care Boards will play an important role in identifying, evaluating, and overseeing the implementation of the savings that need to be made. The people on these boards and their colleagues are the people closest to the services and their population. These boards have the knowledge and insight to drive better value for our Leeds pound.



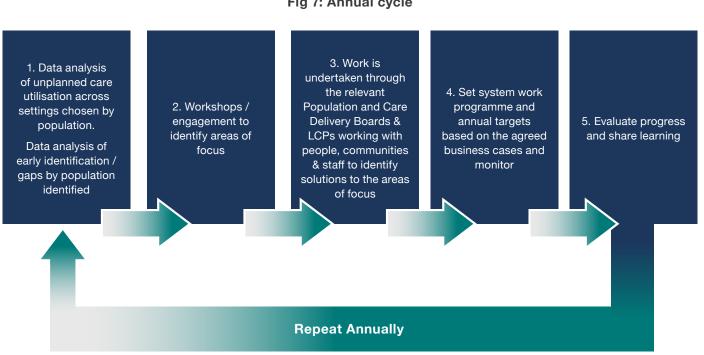
#### **Annual Priority Cycle**

Ensuring success of a focussed approach, as demonstrated by Staten Island model, is not just about the goals themselves but the behaviours that focussing on a goal has led to. Within Leeds we have developed a partnership approach to an annual cycle (see fig. 7), based on the Staten Island model.

A small number of data-informed priorities, which link to our system goals, will be identified and reviewed each year by our partnership and will be informed by data, insight and evidence. For each priority area identified we will collaborate with people, communities and staff to really understand the root cause of the problem and work together to identify the solutions, whether these are health based or linked to the wider determinants. Solutions may be at a system level, population level or within our local communities. We will work together to monitor the impact of interventions and actively respond if the anticipated impacts are not being realised.

In undertaking this planning approach, we will always:

- 1. Plan care by understanding the clinical and financial risk profile of specific population groups to inform interventions and investment priorities, particularly in prevention.
- 2. Improve equity of access and reduce unwarranted variations in health and care services.
- 3. Target interventions to those who need it most by identifying people at risk of poor outcomes earlier.
- 4. Design and deliver how and where people receive health and care services, ensuring care is closer to their home, their family or community and that people remain in Leeds, by embedding a 'home first' approach and ensuring people have the tools, knowledge and skills to self-care.
- 5. Connect and integrate care and information across pathways, services and teams, where it makes sense, through new hospitals, redesigned intermediate care offer and improved community and primary care offer.



#### Fig 7: Annual cycle



### **Our Plans**

Our Population and Care Delivery Boards are the focal point for delivery of the priorities identified above. They are also responsible for supporting the local delivery of West Yorkshire and Long Term Plan priorities. These come together within the individual board plans, included in the following pages. Each plan describes the vision, outcomes, and priority work programmes for each board (e.g. by population segment), and how these will drive improvements in our city's goals, support West Yorkshire ambitions and ensure delivery of Long Term Plan priorities, including COVID-19 recovery plans across Urgent and Emergency Care Recovery; Elective Recovery; and Primary Care Recovery.

There are two programmes of work that link to the West Yorkshire 10 Big Ambitions but are not aligned to a specific Population or Care Delivery Board and these are Suicide Reduction and Antimicrobial Resistance, and are described first.

The appendices (link) provide the detailed operational plan for how the partnership will meet the 31 national objectives and locally defined population through a wide range of individual projects.







#### **Suicide Reduction**

Our Suicide Prevention Action Plan, led by our citywide suicide prevention strategic group, supports suicide prevention work underway across West Yorkshire. It is a working document, used as framework to guide local action and activity, and is informed by local and national policy and evidence for suicide prevention, including the Leeds Suicide Audit (2011-2013) and Preventing Suicide in England reports. The Suicide Prevention Action Plan sits within the context of our wider public mental health programme. Other priorities in this programme include mental health promotion and wellbeing; reducing stigma and discrimination; and effective, equitable mental healthcare services. It brings strategic partners across healthcare and wider settings to ensure the best use of limited resources, and is being delivered through six workstreams:

- 1. Citywide leadership for suicide prevention;
- 2. Reduce the risk of suicide in high-risk groups;
- **3.** Develop and support effective suicide prevention activity in local primary care services;
- 4. Provide better information and support to those bereaved or affected by suicide;
- 5. Support the media in delivering sensitive approaches to suicide and suicidal behaviour; and
- 6. Improve local intelligence on suicide in Leeds to inform suicide prevention activity.

The Leeds Suicide Audit (due for completion summer 2023) will provide details on demographics and risk factors of all suicides between 2019 and 2021 to help further target interventions to reduce risk, and will be used to update our local Suicide Prevention Action Plan.

#### **Antimicrobial Resistance**

Leeds is part of the wider West Yorkshire Health and Care Partnership Integrated Care System Antimicrobial Resistance Steering Group, with a place-based stewardship group. The Leeds Antimicrobial Stewardship Group was developed in 2016 with a range of partners from across the Leeds Health and Care System. We have also developed a local, place based, collaborative and system wide approach to address antimicrobial resistance in Leeds with a clear action plan which is monitored through the Leeds Antimicrobial Stewardship Group. The plan has three key priorities and aligns to the National Action Plan on Antimicrobial Resistance and the West Yorkshire Antimicrobial Strategy:

- Reducing the need for and unintentional exposure to antimicrobials
- · Optimising use of antimicrobials
- Investing in innovation supply and access





Population Children and Young		pulation definition Leeds residents under the a	ge of 18	Population size 177,712*	
Outcomes	Children are safe from harm	Children do well at all levels of learning and have skills for life	Children in Leeds are health	Ny Children are happy and h	have fun Children and young people in Leeds are active citizens who feel they have a voice and influence
Key workstreams	Keeping children safe from harm Compassionate Leeds supports the most vulnerable and addresses impact of trauma and adverse life experiences	assessment and support review	Addressing Health inequa in children and young peo Core20PLUS5 action plan		Develop proactive and reactive ays. model to ensure children are seen at the right time in the right place
NHS national priorities	Improve access to mental health	support for children and young peopl	e (0-25 years)		
Core20PLUS5	Focus on the most deprived com	nmunities and plus groups Asthma, Dia	abetes, Epilepsy, Oral health ar	nd Mental health	

#### WYICS 10 Big Ambitions:

- Address the health inequality gap for children living in households with the lowest income, including halting the trend in childhood obesity
- Reduce the gap in life expectancy between people with mental health conditions, learning disabilities and/or autism and the rest of the population. In doing this we will focus on early support for children and young people

#### WY programmes

Supporting our children, young people and families

### Health and Wellbeing Strategy (2023-2030):

- A Child Friendly and Age Friendly City where people have the best start and age well.
- Safe and sustainable places that protect and promote health and wellbeing
- · A mentally healthy city for everyone

#### Local strategies and plans

- The Future In Mind Strategy
- Compassionate Leeds
- Strategy
- Child Friendly Leeds
- Leeds Children and Young
   People's Plan
- Best Start Strategy

- Early Help Strategy
- Nesta partnership
- Attainment Achievement and Attendance strategy
- Thriving strategy
- Leeds Play Strategy
- Leeds Food Strategy

\*from the LDM and based on the population definition criteria



Population Maternity		egnant or within 2 years	of a pregnancy	•	<b>Population size</b> 12,777*		
Outcomes Families and babies are supp achieve optimal physical heat			d babies are supported to imal emotional health	sonalised maternity	eed maternity People feel prepared for parenthood		
Key workstreams	Maternity dashboard quality surveillance Review utilisation, safety and risks Monitor workforce and retention Bookings before 10 weeks	Maternity and Neonatal Voices Partnership (MNVP) Accessible and close to home care service user engagement Staff satisfaction / feedback	Gestational diabetes & maternal healthy weight Targeted healthy eating and physical activity interventions Infant feeding support Future pregnancy planning education Community based peer support sessions for diabetes and unhealthy weight	Health Inequalities Review of interpreters service within mater including digital acc accessible and closs home care Young parents and service offer and su	er mental heat rnity Service offer cess maternity, re health and p therapy doula Increase acc and materna	th to combine productive	People feel prepared for parenthood Perinatal parenting programmes Breastfeeding Baby Steps Infant mental Health
NHS national priorities	<ul> <li>The NHS will continue to commortality rate between that</li> <li>Listening to and working wi</li> <li>Growing, retaining, and sup</li> <li>Developing and sustaining</li> </ul>	ontribute towards levelling-up, for Black, Asian and Minority th women and families with co oporting our workforce a culture of safety, learning an		h inequalities showing average.			e in the stillbirth and neonata
Core20PLUS5			s ack, Asian and minority ethnic c	ommunities and from	n the most deprived gro	ups. This model	of care requires appropriate
<ul> <li>WYICS 10 Big Ambit</li> <li>Reduction in stillbirths, no</li> <li>WY programmes</li> <li>Maternity services</li> </ul>	ions: eonatal deaths, brain injuries	Health and Wellbeing (2023-2030): • Promoting prevention and health and care system	g Strategy	ugh an integrated	<ul> <li>Local strategies a</li> <li>Leeds Maternity Stra</li> <li>Child Friendly Leeds</li> <li>Ockenden Review</li> </ul>	tegy • M	aternity Transformation ogramme

\*from the LDM and based on the population definition criteria



Population Healthy Adults							<b>Populatio</b> 343,243*	<b>Population size</b> 343,243*			
Outcomes People in Leeds are mentally healthier for longer							e supported to live well, and have a standard ports their health and wellbeing				
Key workstreams	Healthy Mind Data led approach to targeted interventions for those at greatest risk of developing anxiety. depression and risk of suicide	Healthy Body Data led approach to targeted interventions for those at greatest risk of developing hypertension, diabetes, liver disease and osteoarthritis	System Flow Out of Hospital Project for thos with no fixed at multiple compl disadvantages Social Prescrib in A&E Home Plus Ser	se bode/ ex bing	People supportedto live wellSocial Prescribingfor non-clinicalhealth andwellbeing needsSocial Prescribingin A&EDigital Health Hubs	Tackling Health Ine (Core20PLUS5) Community Grant so Development of Core for all boards Development of moo design and implement tackle inequalities	hemes via LCPs 20PLUS5 data lenses lels best practice to	Health Inclusion Outreach, advocacy and access – focussed support and intervention for the most vulnerable and at risk cohorts (sex workers, gypsy and travellers, refugee and asylum seekers, homelessness, offenders) Development and synthesis of qualitative data for health inclusion group access, experience and outcomes of care.			
NHS national priorities	management for th				perience by streamlining	g direct access and se	tting up local pathways	for direct referrals (specifically weight			
Core20PLUS5	Focus on the most d	leprived communities a	and plus groups								
Local strategies and plans:Health & Wellbeing is• Leeds Drug & Alcohol strategy• A city where everyone c• Leeds Best City ambition• Improving housing for b• Inclusive Growth strategy• A mentally healthy city for• Marmot City Ambition• Promoting prevention and health early early prevention and health early early prevention and health early early prevention			ere everyone can g housing for bett y healthy city for	be mo er heal	— ore active, more often Ith one	rough an integrated	-	rears of life that people live in good health equality gap for children in poverty, including hildhood obesity er diagnosis rates			



•		Population define Diagnosis of a lea			Population size 5,180*		
Outcomes	Appropriate early identification of a Learning Disability and/or Neurodiversity		LTC within this ough a focus on hy	Early detection and proactive support around the manageme of LTCs within this population	0	and ADHD acceptance in Leeds with reasonable adjustments and better opulation	
Key workstreams	Reducing reliance on inpatient care for people with a learning disability and/ or autism	Step Up Crisis Alternative review and redesign to provide an alternative to hospital assessment and treatment and a proactive means of preventing placement breakdown		Review and improve integrated pathways for diagnosis, treatmer and support for autistic people and people with ADHD	Improve access to and uptake of mainstream health services responding to the Health Facilitation Team evaluation, Autism access project outputs	Accuracy of GP registers and increase uptake of annual heal checks	
NHS national priorities		r of people aged over 14 f mainstream health serv	on the GP learnin		learning disability and/or who are autisti nual health check and health action plar		
Core20PLUS5	<ul> <li>Focus on the most deprived co</li> <li>Increase access to epilepsy sp</li> </ul>			e first year of care for those with a l	learning disability or autism.		
<ul> <li>WYICS 10 Big Ambitions:</li> <li>10% reduction in the gap in life expectancy between people with mental health conditions, learning disabilities and/or autism</li> <li>WY programmes</li> <li>Mental Health, Learning Disabilities and Autism</li> </ul>		<ul> <li>(2023-2030)</li> <li>A mentally h</li> <li>The best car</li> </ul>	Wellbeing Strategy ): ealthy city for everyone re in the right place at the right time revention and improving health	<ul> <li>Local strategies and plate</li> <li>Being Me strategy</li> <li>Leeds Autism strategy</li> </ul>	ans		



PopulationPopulation defSerious Mental Illness (SMI)Over 18 and wit			osis of S	Serious Mental IIIr	iess	<b>Population size</b> 12,452*		
Outcomes	People in Leeds with a serious mental illness receive care at the right time and in the right place			Iness receive care at the right time supported within the access to crisis support			People in Leeds are discharged in an approprising supported way	ate, timely and
Key workstreams	Community Mental Health Transform Design and implement a new model of of that responds to local needs and remove so people can access care, treatment a possible and be supported to live as we community. Further develop outreach and pathways Physical Health checks and intervention Further improve and develop the early I pathway, providing access to evidence those with at risk mental states (ARMS)	care with PCNs and LCPs red barriers to access nd support as early as ill as possible in their to improve access to ons for those with SMI intervention in psychosis based interventions for	Mental health discharge     Redesign of       challenge event with focus     Embedding I       on peer support discharge     Optimising       workers and Acute Care     Value of curr       L     Excellence (reducing       unnecessary clinical variation,     of the comm       sis     improving quality of acute		thway Redesign implementation of simplified access to MH crisis ng NHS 111 into this local crisis redesign ng value of MH spend through review of outcomes, experience and current MH crisis pathway, including responding to the evaluation nmunity bases crisis house 2 year pilot with LYPFT crisis team to dmissions for people with acute MH crisis support needs. ntation and evaluation of new delivery model for street triage.			
NHS national priorities	<ul> <li>Increase the number of adults and older</li> <li>Increase in the number of adults and older</li> <li>Work towards eliminating inappropriate</li> <li>Improve access to perinatal mental heat</li> </ul>	ler adults supported by com adult acute out of area place	nmunity me	ental health services				
Core20PLUS5	<ul> <li>Focus on the most deprived communitie</li> <li>Ensuring annual health checks for 60%</li> </ul>		nging SMI i	n line with the success se	een in learr	ning disabilities).		
<ul> <li>WYICS 10 Big Ambitions:</li> <li>Achieve a 10% reduction in the gap in life expectancy between people with mental health conditions, learning disabilities and/or autism</li> <li>Achieve a 10% reduction in suicide rates</li> <li>WY programmes</li> <li>Mental Health, Learning Disabilities and Autism</li> </ul>		ople with (2023- • A men • Strong	and Wellbeing Strategy 2030): Itally healthy city for everyone g, engaged, and well-connected communities est care in the right place at the right time		Local strategies and placed by Leeds Mental Health strategy	lans		

\*from the LDM and based on the population definition criteria



Population Cancer	<b>Population d</b> Diagnosis of c					<b>Population</b> 27,806*		
Outcomes	People living with ca person centred care		More canc	ers will be prevented	People with cancer in Leeds will be earlier when evidence shows this	-	People will receive the safest and most effective cancer treatments that are available	
Key workstreams	workstreams Person Centred Care 2ww frailty assessment clinics		rvices ulturally nities umpions deprived	<ul> <li>Earlier diagnosis</li> <li>Open access chest x-ray for people concerned about lung</li> <li>Implement FIT testing within the lower GI pathway</li> <li>Primary care DES to reduce DNAs and improve 2ww pathers</li> <li>Pinpoint blood test evaluation</li> <li>New camera equipment within community tele-dermatologies</li> <li>Increase training for PNs to request chest x-ray</li> <li>Increase non-specific symptoms pathway</li> <li>Develop new oral lesions pathway</li> </ul>		pathway	of digital remote monitoring systems • End of treatment summaries to support	
NHS national priorities	<ul> <li>Increase rate of car</li> <li>Reduce the numbe</li> <li>Meet the 28 day Fa</li> </ul>	r of people waiting l	onger than		or 2• Cancer screening targets (bowel, breast, lung and cervical)81 and 62 days for treatment• Improve one year cancer survival rates			
Core20PLUS5	• Early Cancer Diagno	sis						
<ul> <li>WYICS 10 Big Ambitions:</li> <li>Increase the years of life that people live in good health</li> <li>Increased early diagnosis rates for cancer, ensuring at least 1,000 more peowill have the chance of curative treatment by 2024.</li> </ul>		nore people	(2023-2030): • The best care i • Promoting pre-	<b>Wellbeing Strategy</b> n the right place at the right time vention and improving health outcor th and care system	۰ ا با mes through an	<b>ocal strategies and plans</b> Leeds Cancer Programme LTHT Cancer work WY cancer alliance		



Population Long Term Condition	Long Term Conditions Ov		of qualifying long-terr nd not in any other se	m condition 242	Population size 242,528*			
Outcomes	People living with an LT healthy and well as they	C get the support and tools they need to by can be	port and tools they need to be as People with a LTC return to and maintain their near activities and lifestyle in ways that matter to there			an active role in managing		
Key workstreams	Integrated Weight Management Integrated weight management model development Nutrition and Dietetics / Enteral feeds / Oral Nutritional Supplements	<ul> <li>Multi-morbidity (3 LTCs Plus MH)</li> <li>Develop secondary prevention MDT / multimorbidity hub ambition</li> <li>Long covid review and</li> <li>Rehabilitation model development</li> <li>Self-management</li> <li>Cardio-renal-metabolic (CaReMe)</li> <li>Digital remote monitoring</li> </ul>	<ul> <li>CVD</li> <li>Lipids Maintenance Hypertension</li> <li>Remote monitoring/self- management</li> <li>Anticoagulation and thrombosis</li> <li>Integrated Heart Failure model next Steps</li> </ul>	<ul> <li>Respiratory</li> <li>Home Oxygen delivery across Yorkshire and Humber</li> <li>CIVAS</li> <li>Diagnosis and prescribing</li> <li>Asthma prescribing</li> <li>Spirometry and contribution to diagnostic hubs</li> </ul>	<ul> <li>Neurology</li> <li>Stroke</li> <li>Community Neurological Rehab Service</li> <li>(CNRS) redesign</li> <li>MS, Epilepsy, FND and MND</li> </ul>	Diabetes         • National Diabetes         Prevention Programme         (NDPP)         • Diabetes Remission         • NHS Treatment and         Care performance         • Chronic Kidney Disease         (CKD)         • Continuous Glucose         Monitoring (CGM)		
NHS national priorities		ge of patients aged 25-84 years with a CVD r	• Increase the number of people supported via the NHS diabetes prevention programmer reflecting the NHS's contribution to wider government action to reduce obesity prevale rapies					
Core20PLUS5	<ul> <li>To allow for intervention</li> <li>Address over reliance or</li> <li>Increase access to real</li> </ul>	on reliever medications; and decrease the nu	blood pressure and minimise the risk of myocardial infarction and stroke. dications; and decrease the number of asthma attacks. Ious glucose monitors and insulin pumps across the most deprived quintiles and from ethnic minority backgrounds; and Increase propor					
WYICS 10 Big Ambit We will increase the years WY programmes Supporting Long Term Hea	of life that people live in g	<ul> <li>A city where everybody c</li> <li>Promoting prevention and and care system</li> </ul>	an be more active, more ofte d improving health outcomes nable people to maintain inde	through an integrated health	Local strategies a • Leeds Diabetes Strate • Leeds Stroke Priority H	2 <u>97</u>		



<b>Population</b> Frailty		opulation definition			<b>Popu</b> 62,38	ulation size 31*	
Outcomes	Living and ageing well defined by		, ,	and supporting all people in this popu neir needs and assets, as an individua	0 1	Reducing avoida result of contact	able disruption to peoples lives as a with services
Key workstreams	Home First Programme Review of intermediate care services and pathways / processes to reduce delays	Dementia needs Coordinated dementia a to identify, support and r more complex need		<ul><li>Virtual Ward</li><li>Hospital at Home</li><li>Remote Monitoring</li></ul>	Reactive care• Urgent commu• Falls response• Falls prevention		<b>Proactive care</b> Anticipatory care, falls strength and balance
NHS national priorities	<ul> <li>2-hour Urgent Community Responsion</li> <li>Virtual ward capacity</li> <li>Reduce general and acute bed oc</li> </ul>	· · · ·	our hosp	the number of medically fit to discharg itals (and community provision) the dementia diagnosis rate	ge patients in		
Core20PLUS5	Focus on the most deprived commu	unities and plus groups					
WY programmes	of life that people live in good health hospitals and developing integrated	Promoting prevention     and care system	n and impro nd enable p right place	oving health outcomes through an ir beople to maintain independent lives at the right time	Ū.	Local strate	gies and plans eeds



Population End of Life								Population size 3,095*		
Outcomes	People approaching the end of their are recognised and supported on ti		time live and die well according to what receive matters to them care at		receive high qu care at the righ	receive high quality, well-coordinated able to care at the right place at the right in their		ole approaching the end of life and their carers are to talk about death with those close to them and eir communities. They feel their loved ones are well ported during and after their care.		
Key workstreams	Enhance initiatives and capacity to raise community awareness and address barriers to care and support including linkage and analysis of routinely collected data, alongside targeted inquiry, to inform strategic action.	and reco approac life in Le needs id timely ar	e earlier identification ognition of people shing the end of their seds, utilising digital dentification, to enable nd effective support to , families, carers and nities.	Care Plans (F including the of digital ACI	ital Advanced Planning Ahead), interoperability Ps across facilitate high	Continue to improve pathways and integra for end of life care ac and within all provide with particular focus out of hospital provis and effective use of a hospital services.	ition 2 ross s rs g on s ion	Maintain and enhance 24/7 access to care, support, advice and guidance across all settings in Leeds.	Maintain the coordinated education and training provision for end of life care professionals in Leeds targeting areas of identified need.	
Core20PLUS5	Focus on the most deprived cor	nmunities	and plus groups							
WYICS 10 Big Ambitions: We will increase the years of life people live in good health WY programmes Palliative and end of life care		(2	Health and Wellbeing Strategy (2023-2030): • The best care in the right place at the right time • Support for carers and enable people to maintain independent lives				<ul> <li>Leeds Adult Palliati</li> <li>Strategy 2021-2026</li> </ul>	ve and End of Life Care		



<b>Population</b> Same-Day Respon		opulation definition nose accessing 'or		ay' urgent services			
Outcomes	People are easily able to access th provide the most responsive and a meet their unplanned same day ne	d appropriate care to po		People's same day care needs are met wherever they present (if possible), and where they need to be cared for elsewhere, this feels seamless and integrated.			ality, person-centred and appropriate e day care needs now, whilst v these might change in the future.
Key workstreams	PCAL+ Creating a new single gateway Working with YAS to identity and 'push' referrals to UCR via PSUR as clinically triaged from ambulance stack and assessing impact of primary/community clinicians 'pulling' from the stack and providing UCR response	Children Urgent Care Paediatric ARI hub – C service for Children rec physical examination for respiratory symptoms	- APS quiring or	<ul> <li>24/7 Integrated Primary Care Services</li> <li>Same Day Primary Care Services</li> <li>Integration between services across the 24hr period</li> <li>Digital access to support same day</li> </ul>	Maximise PCAL SDEC Avoid unnecessa attendances by fi healthcare provid people to the righ care	ry ED acilitating lers to get	<ul> <li>Urgent community response</li> <li>2 hour crisis response offer</li> <li>Telecare Rapid Falls response</li> <li>Virtual wards (hospital at home and remote monitoring)</li> </ul>
NHS national priorities	<ul> <li>Improve A&amp;E waiting times to align</li> <li>Improve category 2 ambulance res</li> <li>Reduce adult general and acute (Ga</li> <li>Step up out of hospital capacity incoments)</li> </ul>	ponse times to an average &A) bed occupancy levels	e of 30 m S				
Core20PLUS5	Focus on the most deprived commu	nities and plus groups					
WYICS 10 Big Ambi We will increase the years WY programmes Same Day emergency car	of life that people live in good health	Health and Well (2023-2030): The best care at the	-				egies and plans submission for planned care, d outpatients

**Our Plans** 



Population Planned Care	anyone	Population definition anyone being referred for, or awaiting a planned care procedure, treatment or appointment either in a community or hospital setting						
Outcomes	Planned Care services are accessible to who they are	all regardless of	People are supported whilst	waiting for all planned care services		ppropriate and realistic shared healt vely participate in their achievement		
Key workstreams       Managing capacity and elective recovery         • Community Gynae re-design       • Procurement Community Ophthalmo Services         • Procurement ENT & Adult Hearing Los Services       • Covid Urgent Eyecare Service (CUES)         • Covid Urgent Eyecare Service (CUES)       • Procurement of Community Gastro/Endoscopy services         • MSK Service Review       • MSK Service Review		logy Direct access to diagnostics understanding uptake and variation across Leeds Shap work for su		Waiting Well for Planned Care – support provided by Care navigator/support workers targeting people in the most deprived areas and working with PCNs that have highest utilisers of		Outpatients Redesign Expansion of Advice and Guidance Increase use of Patient Initiated Follow up (PIFU) Reduction in outpatient follow up		
NHS national priorities	<ul> <li>Deliver the system specific activity target</li> <li>Increase the percentage of patients that r</li> </ul>	ents that receive a diagnostic test within six weeks that support plans to address elective and cancer backlogs and the diagnostic waiting time ambition						
Core20PLUS5	Focus on the most deprived communities a	and plus groups ac	cross core clinical areas					
WYICS 10 Big Ambitions: We will increase the years of life that people live in good health WY programmes Recover and transform planned care services		<ul> <li>Health and Wellbeing Strategy (2023-2030):</li> <li>The best care in the right place at the right time</li> <li>An inclusive, valued, and well-trained workforce</li> <li>Promoting prevention and improving health outcomes through an integrated health and care system</li> </ul>			<b>Local strategies and plans</b> NHS planning submission for planned care, diagnostics and outpatients			



#### **Population**

Primary Care

Outcomes	Improved care experience for part receiving appropriate and timely		Improved Health Outcomes	Reduced He	alth Inequalities	An improved wor volunteers and c	rk experience for staff, arers		
Key workstreams	Optimising access to primary care Implementation of the Primary Care Access Recovery Plan with a focus on cloud-based telephony, review capacity and demand models of care and new online consultation system and expanding the role of community pharmacy	CVD prevention and diag Quality improvement acros • identification of hyperten • detection and manageme • addressing cholesterol in including detection and r hypercholesterolaemia (F • earlier diagnosis of heart	oss the PCN to address: nsion ent of atrial fibrillation (AF); n the context of CVD risk, management of familial FH);	Annual health checks for people with LD With a focus on those patients that have not received an AHC in previous 18 months	Tackling_ neighbourhood_ health inequalities Focussing on meeting unmet need at a local community level (PCN/LCP)	Dementia Diagnosis Practices to review dementia prevalence rate and identity patients at clinical risk of dementia and offer assessment and referral	Personalised care Targeted programme of social prescribing to an identified cohort with unmet need		
NHS national priorities					<ul> <li>Support the Health and Wellbeing of the Workforce through supporting the QOF QI module</li> <li>By 30 June 2023, PCNs to develop an access improvement plan which will improve patient experience of contacting their practices and being assessed and/or seen within the appropriate timeframe (for example same day or within 2 weeks where appropriate).</li> </ul>				
Core20PLUS5	Focus on the most deprived comm	unities and plus groups							
• We will increase the years of life that people live in good health			Health and Well (2023-2030):	Health and Wellbeing Strategy (2023-2030):			Local strategies and plans • Core GP Contract		

- · Address the health inequality gap for children living in households with the lowest incomes
- 10% reduction in the gap in life expectancy between people with mental health conditions, learning disabilities and/or autism

#### WY programmes

Primary care transformation

- The best care in the right place at the right time
- Support for carers and enable people to maintain independent lives
- Promoting prevention and improving health outcomes through an integrated health and care system
- Core GP Contract
- Fuller Stocktake
- Access Recovery Plan
- PCN Directed Enhanced Service



## Enablers

For Leeds to achieve the goals of the Healthy Leeds Plan and the vision of the Health and Wellbeing Strategy, it will need to harness the power of our city-wide enablers – building blocks for a transformative health and care system. These include our capabilities around digital, engagement and involvement, communications, estates, finance, quality improvement and workforce.

#### **Our Workforce**

The Leeds One Workforce Strategic Board (LOWSB) brings partners together to understand and prioritise the strategic actions required to strengthen and support our health and care workforce. There are seven strategic priorities of the LOWSB, including; 1. Integrated Workforce Design, 2. Growing & Developing Registrants, 3. Working Across Organisations 4. Preventing illhealth 5. Narrowing Inequalities and 6. Learning Together and Improving Health and Wellbeing. These priorities will help empower Leeds health and care staff to support the delivery the city's vision.

Within each strategic workforce priority there are a series of collaborative initiatives that together form the Leeds One Workforce programme, coordinated by the Leeds Health and Care Academy.

The approach taken to workforce issues in Leeds enables all partners in the health and care system to drive forward shared strategic workforce priorities in an integrated way, with the ambition of optimising investment and resource, focusing expertise, coordinating activity and ensuring benefits are realised for the whole health and care system.

#### **Research and academia**

The Leeds Academic Health Partnership (LAHP) is one of the largest and most diverse academic partnerships in the UK. It is a collaboration between three of the city's universities, our local NHS organisations, Leeds City Council, Leeds City College, the regional health and care partnership, the regional economic enterprise partnership, industry and third sector organisations. The LAHP draws on this collection of world-class expertise to discover transformative, sustainable solutions that can help solve some of the city's hardest healthcare challenges.

#### **Communication and Involvement**

The Leeds People's Voices Partnership (PVP) brings engagement and involvement leads from across the partnership together to share their work. Their common aim is 'to improve the way we hear the voices of local people, particularly those living with the greatest health inequalities'.

The aspiration is that insight (collected from people living in Leeds) is used alongside data to give our decision makers the tools they need to really put peoples voices at the centre of decision making.

The Strategic Communications Group (SCG), and its supporting Operations group (OCG), brings together communications professionals from across the partnership. Their aim is to focus Communications teams across the city on supporting the key strategic priority areas, to create insight driven behaviour change campaigns and to promote the work of the partnership to internal and external audiences.



#### Leadership and culture

A focus for our health and care partnership is to deliver system leadership, culture and change focussed on developing skills and behaviours underpinning integrated care. Working as 'Team Leeds' our leaders have a one city voice with a shared understanding and ownership of unified positions and messages that improves the health and wellbeing of our population. Using a common narrative, we will clearly describe why we work together, what we aim to achieve, and how we will do it together. We will consistently reflect our shared vision and ambition in the plans and individual contributions of all partners.

The Health and Wellbeing Board provides leadership and direction to help influence partners and stakeholders within Leeds to achieve the five Health and Wellbeing Strategy outcomes for all people and communities in the city. The Board also uses its influence to support organisations across sectors and key partnerships to drive personalisation in health and care, transform the use of information and analytics and create a culture of innovation in the city which will improve outcomes for people. Furthermore, helping to build a strong research culture in the city, which empowers our workforce to use evidence to make a difference to tackling health inequalities and improving health and wellbeing outcomes for all ages.

#### **Data and intelligence**

The Office of Data Analytics (ODA) is a citywide partnership between Leeds City Council and the ICB in Leeds, which aims to provide one central source of data and information to all partners, including the city's Population and Care Delivery Boards. The ODA works closely with clinicians and professionals and supports wider training and skills to make use of the data, insight and information it produces. Leeds benefits from an advanced linked data set, called the Leeds Data Model (LDM), which is maintained by the ODA. The LDM brings together primary, secondary, and community care data in pseudonymised form to create a picture of the health of the Leeds-registered population. The LDM contains information on population needs and disease prevalence, socio-demographics, service utilisation and (through combining these sets of information), population health inequalities This data is further enhanced by the intelligence and insight we received from communities and people's voices supporting the boards to meet the needs and outcomes for their population. This data and insight is used to enable and improve decision making and support delivery of the city strategies and plans. The insight from the LDM and communities are integral to enabling Boards to develop a good understanding of their population.

The Local Care Partnerships, with support from the ODA, is implementing a community-based model to increase digital health participation. As services increase their digital solution offer to improve access and responsiveness for patients this can often negatively impact our most

> vulnerable communities and we know that people who are digitally excluded are also more likely to be heavier users of face-to-face services. The city's digital health hubs work closely with specific demographics with poorer health outcomes to support our city ambition of improving the health of the poorest the fastest. Increasing digital inclusion and health literacy provides people with the skills and knowledge to access support information and self-management

tools to improve their health and wellbeing as well as supporting them in other areas such as education, skills and employment. This, in turn, reduces the demand for unnecessary appointments and leads to fewer hospital appointments, supporting achievement of our system goals.



In addition, the development of the shared care record in Leeds will further open-up healthcare records, through appropriate access controls, to those who need to see them, including citizens. Our aim is to provide one version and central source of data and information accessible by all partners to enable the identification and reduction of variation, short and long-term planning, continual quality improvement as well as effective operational management. Staff have training and skills to use data, insight and information as intelligence to drive change; and citizens can access data about themselves and their community to help them take ownership for their health and wellbeing. Through the ODA, we:

- Drive efficiency and build capacity through appropriate use of technology and automation, with the aim of delivering outcome-focussed intelligence
- Enable data-driven health and care service improvement, demonstrating the positive impact of health and care interventions through appropriate, accessible data visualisation and presentation.
- Work with partners across the city to ensure access to data and insights; and to drive improvement in data literacy, encouraging curiosity and confidence.
- Promote a person-centred approach to intelligence.
- Innovate with leading edge technology and accessible products, with a "cloud first" and "do it once, share many" approach.
- Influence, advise and advocate best practice in use of data and insights.
- Apply robust information governance around our data assets and data sharing protocols and processes to keep our information assets safe and secure.
- Apply transparency by openly publishing central standards, our processes and methodologies.

#### Digital

By making better use of data and technology, and by taking a person-centred approach to service design and delivery, we will improve the way we can support people in their daily lives, helping them achieve their ambitions and overcoming any challenges they may face.

The Digital Strategy for Leeds has been written to underpin Leeds' Best City Ambition and describes the key underpinning initiatives that we will put into place to ensure people are not left behind as we move towards our digital-first approach to delivering services. Each of these foundations underpin everything we do and provides the basis of how we intend to use existing and emerging technologies to serve the people of Leeds.

**Data management, access and use:** Better collection, management, and use of data that facilitates the delivery of improved, personalised services.

### **Connectivity and infrastructure:** Delivery of 21st century connectivity and infrastructure that provides the backbone for world-class service delivery.

**Digital inclusion:** Continuing work with people to ensure equal opportunity to develop skills and access digital tools, technology and services that are the right for them.

**Digital skills:** Lifelong learning that ensures people continually have the right skills to get online, access digital services, and do their job effectively.

**Digital and data ethics:** Scrutiny and sense checking to ensure that any use of data or introduction of new technology or digital service is sound, and 'the right thing to do'.





Our Digital Strategy mirrors the 'life course approach' to clearly articulate the impact of our plans for digital at every stage of a person's life from early years to older age – Starting well, Living well, Working well and Ageing well.

**Starting well:** using modern data technologies and techniques we will analyse population health and other data to understand what determines a person's health and life chances from birth through to old age. This will help us to reduce inequalities and design impactful services for the people who need them the most. We will achieve this by:

- using data (disaggregated by deprivation and key demographic variables) to identify and eliminate inequities;
- introduce new ways to stay healthy including education and services; and
- ensuring that all children can access and use technology.

**Living and ageing well:** using new technologies to deliver health and wellness services tailored for individuals and ensure that peoples information follows them through their journey regardless of the organisation they are interacting with. We will help people to stay healthy using innovative tools such as wearable monitors, augmented reality apps or coaching tools. We will achieve this by:

- ensuring information can be shared between partner organisations, adhering to rigorous information governance policies and procedures
- making services easier to find and access
- using automation technology to make services better
- launching new ways for people to stay healthy using technology

**Working well:** building on existing collaboration by improving information flow between organisations and supporting the city's inclusive growth ambitions. Our thriving digital community, modern infrastructure and skilled workforce will attract new and established businesses to Leeds. We will achieve this by:

- investing in infrastructure to support the services we deliver
- supporting our vibrant digital economy that creates inclusive growth
- taking a #TeamLeeds approach to dealing with cyber threats
- building and coordinating an innovation network that is accessible to all





#### **Estates**

Our vision is that Leeds will have a world class health and care estate that has great places to access services and to work, creating and supporting patient and staff wellbeing. Spaces will be flexible and fit for purpose, enabling services to be delivered in the communities where they are needed most, tackling health inequalities, and achieving a healthy population. Our estate is an enabler to support reducing health inequalities, effective system integration, digital transformation, workforce wellbeing, future growth and service redesign and importantly achieving our system goals.

#### **Quality improvement**

Quality improvement is about establishing a culture of continual improvement and theory of change philosophy that is embedded at all levels of the system and can be articulated by leaders at every level and in every profession. Each organisation will continue to use their established ongoing quality improvement methodology. However, where partners come together, we will increasingly adopt a common quality improvement language, core skills and set

of tools. We will create the conditions that enable staff to identify, lead and deliver improvement and change and ensure all staff understand that they have two facets to their role: their core job (doctor, nurse, social worker, administrator etc); and the job to continually improve the quality, efficiency and effectiveness of the way they deliver work.

A model has been developed to highlight the potential architecture for the QI capability at system level and this is aligned to our organisational objectives. The Leeds Quality Improvement Collaborative has been established and continues to explore opportunities for collaborative QI work and are planning to develop a quality improvement framework during 2023, based around the people, processes and structures required from a system level perspective.

#### **Financial Stewardship**

As a partnership we will undertake financial planning in an open and transparent way, ensuring all partners can individually and collectively articulate how the system acts as a steward of all resources to drive the greatest health gain for the population and the financial sustainability of all partners.





## **Plenary and Next Steps**



Our Healthy Leeds Plan sets out the contribution of the Health and Care System towards achieving the vision of our Health and Wellbeing Strategy. This work will be driven through our Leeds Health and Care Partnership, which will work to improve outcomes for the people of Leeds, experience of health and care services and the use of the Leeds pound through our two shared system goals and a focus on the 26% of the population who live in the 10% most deprived areas nationally. These goals are:

- 1. Reduce preventable unplanned care utilisation across health settings
- 2. Increase early identification and intervention (of both, risk factors and actual physical and mental illness)

To meet these we will apply an evidence-based, population health approach to drive innovation and deliver person-centred, integrated health and care for the people of Leeds. This will be supported by our city's capabilities – including digital, estates, workforce, quality improvement and research. Our initial five areas of focus will evolve over time, as the Leeds Health and Care Partnership draws on these capabilities and in doing so develops increasingly sophisticated methods for identifying need and intervening early to prevent poor outcomes. These will be used to identify future priorities, but for now, our next steps over the first few years of this plan are to bring about positive change within the priority areas identified. The trajectories and plans in the following appendices summarise our ongoing and continued work to improve the effectiveness, efficiency and impact of health and care services in Leeds, and summarise the work already in train to ensure Leeds continues to make progress on national requirements and indicators.

NB: Glossary to be included



## **Appendix One:**

Leeds Operational Plan - Anticipated trajectories for National Indicators

### **Appendix Two:**

Leeds Operational Plan Implementation



### **Appendix One: Leeds Operational Plan - Anticipated trajectories for National Indicators**

This appendix summarises the Plan against the 31 National Objectives for Leeds. It summarises current performance, anticipated performance by March 2024, the board overseeing the work and interventions that will be made over the next 12 months to support the system in meeting the target.

Please note – the code next to each intervention sets out where in the document you can find more detail on that intervention in appendix 2. For example – CAN1 is the first intervention listed in the Cancer implementation plan that can be found in appendix 2.

No	National Planning Objective	Baseline position	Anticipated Position March 2024	Interventions to support achievement	Board Overseeing Progress
1	Urgent and Emergency Care - Improve A&E waiting times so that no less than 76% of patients are seen within 4 hours by March 2024 with further improvement in 2024/25	76.5% (April 23)	76%	<ul> <li>Enhanced Community Response - deliver urgent community response services aiming to reduce disruption to people's lives via alternatives to ED attendance/admissions to hospital (SDR1)</li> <li>Covid Urgent Eyecare Service (CUES) (PC3)</li> <li>Social prescribing in A&amp;E (HA4)</li> <li>PCAL+ Creating a new single gateway that brings together the Primary Care Access Line (PCAL) and the Single Point Urgent Referral (SPUR) &amp; Yorkshire Ambulance Service (YAS) push model (SDR1)</li> <li>Enhanced Care at Home - Improving our urgent community offer to support people at home and reduce unplanned admissions (HF1)</li> <li>Active Recovery at Home - Increasing the number of people who are able to be supported at home following hospital discharge (HF2)</li> <li>Rehab and Recovery Beds - optimising and recommissioning intermediate care beds in Leeds (HF3)</li> <li>Transfers of Care - streamlining our transfers of care between acute and intermediate care services to reduce the non-value-added time (HF4)</li> <li>Community Ambulatory Paediatric Service (CAPS) – (SDR2)</li> </ul>	Same Day Response Board and System Flow Steering Group



No	National Planning	Baseline position	Anticipated Position	Interventions to support achievement	Board
	Objective		March 2024		Overseeing
					Progress
2	Urgent and Emergency Care - Improve category 2 ambulance response times to an average of 30 minutes across 2023/24, with further improvement towards pre-pandemic levels in 2024/25	34 minutes – YAS footprint wider than Leeds area (March 23)	Not reported at place level	<ul> <li>Many of the above areas will contribute towards this</li> <li>Yorkshire Ambulance Service (YAS) regional transformational work which includes expanding capacity, transforming services and improving efficiencies.</li> </ul>	Same Day Response Board
3	Urgent and Emergency Care - Reduce adult general and acute (G&A) bed occupancy to 92% or below	98.1% (April 23)	98% (Occupancy of 92% not possible given level of demand, with any further reduction used to support elective recovery)	<ul> <li>Out of Hospital Project for those with no fixed abode / multiple complex disadvantages (HA1)</li> <li>PCAL+ Creating a new single gateway that brings together PCAL and SPUR &amp; Yorkshire Ambulance Service (YAS) push model (SDR1)</li> <li>Community Ambulatory Paediatric Service (CAPS) – (SDR2)</li> <li>Enhanced Community Response - deliver urgent community response services aiming to reduce disruption to people's lives via alternatives to ED attendance/admissions to hospital (SDR4)</li> <li>Active Recovery at Home - Increasing the number of people who are able to be supported at home following hospital discharge (HF2)</li> <li>Rehab and Recovery Beds - optimising and recommissioning intermediate care beds in Leeds (HF3)</li> <li>Transfers of Care - streamlining our transfers of care between acute and intermediate care services to reduce the non-value-added time (HF4)</li> </ul>	System Flow Steering Group
4	<b>Community Health</b> <b>Services</b> - Consistently meet or exceed the 70% 2-hour urgent community response (UCR) standard	56% (March 23)	70%	<ul> <li>Enhanced Community Response (SDR1)</li> <li>Enhanced Care at Home - Improving our urgent community offer to support people at home and reduce unplanned admissions (HF1)</li> </ul>	Same Day Response Board / Frailty Board



No	National Planning Objective	Baseline position	Anticipated Position March 2024	Interventions to support achievement	Board Overseeing Progress
5	Primary Care - Reduce unnecessary GP appointments and improve patient experience by streamlining direct access and setting up local pathways for direct referrals	No measure	No measure	<ul> <li>Children's system flow (CYP2)</li> <li>Digital - remote monitoring implementation for 3 plus LTCs and mental health (LTC1)</li> <li>Long Covid review and rehabilitation model development (LTC2)</li> <li>A number of respiratory initiatives including MART (maintenance and reliver therapies), Expansion of pulmonary rehab, Spirometry next steps (LTC3)</li> <li>CUES (Covid Urgent Eyecare Service) (PC3)</li> <li>Advice and Guidance (PC10)</li> <li>Ophthalmology re-procurement (PC8)</li> <li>Social Prescribing (HA4)</li> <li>Community digital health hubs (HA3)</li> <li>Integrated Weight Management (LTC10)</li> <li>Multimorbidity (3 LTCs Plus MH) - delivery of Diabetes Steering Group Work (LTC4)</li> </ul>	Primary Care Board
6	Primary Care – Make it easier for people to contact a GP practice, including by supporting general practice to ensure that everyone who needs an appointment with their GP practice gets one within two weeks and those who contact their practice urgently are assessed the same or next day according to clinical need	81.4% (February 23)	Anticipated target to be established	Enhanced Access service (PRI2)	Primary Care Board
7	<b>Primary Care -</b> Continue on the trajectory to deliver 50 million more appointments in general practice by the end of March 2024	4,980k (March 23)	5,019k	<ul> <li>Implementation of the access recovery plan (PRI1)</li> <li>Delivery of the Primary Care Workforce Action plan (PRI5)</li> </ul>	Primary Care Board
8	Primary Care - Continue to recruit 26,000 Additional Roles	295 WTE (April 23)	515 WTE by December	Delivery of the Primary Care Workforce Action plan (PRI5)	Primary Care Board



No	National Planning Objective	Baseline position	Anticipated Position March 2024	Interventions to support achievement	Board Overseeing Progress
	Reimbursement Scheme (ARRS) roles by the end of March 2024				
9	Primary Care - Recover dental activity, improving units of dental activity (UDAs) towards pre-pandemic levels	To be reported on at a West	: Yorkshire Level	<u> </u>	
10	Elective Care - Eliminate waits of over 65 weeks for elective care by March 2024 (except where patients choose to wait longer or in specific specialties)	715 (March 23) – was not a requirement for 22/23	0	<ul> <li>Ophthalmology re-procurement (PC8)</li> <li>ENT and Adult Hearing Loss re-procurement (PC4)</li> <li>Gastro re-procurement (PC5)</li> <li>Reduction in outpatient follow up (PC11)</li> <li>Advice and Guidance (PC10)</li> <li>Waiting well for Planned Care (PC13)</li> </ul>	Planned Care Board
11	<b>Elective Care</b> - Elective activity levels as a proportion of 19/20 activity reaching 108%	N/A	106.5%	<ul> <li>Increased use of Patient Initiated Follow Up (PIFU) (PC9)</li> <li>ENT and Adult Hearing Loss re-procurement (PC4)</li> <li>Reduction in outpatient follow up (PC11)</li> </ul>	Planned Care Board
12	<b>Cancer</b> - Continue to reduce the number of patients waiting over 62 days	329 (February 23)	288 people	<ul> <li>2 week wait (2ww) frailty assessment clinics (CAN10)</li> <li>Optimal Pathways: Head and Neck, Gynae, Prostrate, Bladder, Lung, Skin, Colorectal, Upper GI, Pancreas (CAN11)</li> <li>MDT Streamlining (CAN11)</li> </ul>	Cancer Board
13	<b>Cancer</b> - Meet the cancer faster diagnosis standard by March 2024 so that 75% of patients who have been urgently referred by their GP for suspected cancer are diagnosed or have cancer ruled out within 28 days	75.5% (March 23)	75%	<ul> <li>Implement faecal immunochemical test (FIT) (CAN1)</li> <li>2ww frailty assessment clinics (CAN10)</li> <li>Open Access Chest X-ray (CAN4)</li> <li>Practice Nurse Training enable to request chest x-rays (CAN5)</li> <li>Brain and central nervous pathway – developing a straight to test pathway (CAN6)</li> <li>Teledermatology (CAN3)</li> <li>Optimal Pathways: Head and Neck, Gynae, Prostrate, Bladder, Lung, Skin, Colorectal, Upper GI, Pancreas (CAN11)</li> </ul>	Cancer Board
14	<b>Cancer</b> - Increase the percentage of cancers diagnosed at stages 1 and 2 in line with the	56% (December 22) – WY footprint wider than Leeds area	Place data not available	<ul> <li>Pinpoint blood test (CAN2)</li> <li>Teledermatology (CAN3)</li> <li>Implementation of breast pain clinic (CAN8)</li> </ul>	Cancer Board



No	National Planning Objective	Baseline position	Anticipated Position March 2024	Interventions to support achievement	Board Overseeing Progress
	75% early diagnosis ambition by 2028			<ul> <li>Implement FIT (CAN1)</li> <li>Open Access Chest X-ray (CAN4)</li> <li>Practice Nurse Training enable to request chest x-rays (CAN5)</li> <li>Brain and central nervous pathway – developing a straight to test pathway (CAN6)Lung screening (CAN11)</li> </ul>	
15	<b>Diagnostics -</b> Increase the percentage of patients that receive a diagnostic test within six weeks in line with the March 2025 ambition of 95%	90.4% (February 23)	95%	<ul> <li>Community diagnostic centres in Seacroft Hospital, Armley and Beeston Medical Centres (PC2)</li> <li>LTHT Transformation Program – Diagnostics (PC12)</li> <li>Gastro re-procurement (PC5)</li> </ul>	Planned Care Board
16	<b>Diagnostics -</b> Deliver diagnostic activity levels that support plans to address elective and cancer backlogs and the diagnostic waiting time ambition	No specific target	No specific target	<ul> <li>Community diagnostic centres in Seacroft Hospital, Armley and Beeston Medical Centres (PC2)</li> <li>LTHT Transformation Program -Diagnostics (PC12)</li> </ul>	Planned Care Board
17	<b>Maternity -</b> Make progress towards the national safety ambition to reduce stillbirth, neonatal mortality, maternal mortality and serious intrapartum brain injury	Still birth rate 3.9 per 1000 births (February 23)	Still birth rate <3.5 per 1000 births Neonatal mortality =<br 3.55 per 1000 births Maternal mortality (direct causes) 0 Serious intrapartum brain injury =10 p/a</td <td><ul> <li>Single delivery plan includes:</li> <li>MNVP (Maternity and Neonatal Voices Partnership) Deep dive into engagement with service users to ensure care is accessible and close to home (M1).</li> <li>Gestational Diabetes – targeted healthy eating and physical activity interventions (M2)</li> <li>Doulas (M3)</li> <li>Maternity Mental Health (M4)</li> </ul></td> <td>Maternity Board</td>	<ul> <li>Single delivery plan includes:</li> <li>MNVP (Maternity and Neonatal Voices Partnership) Deep dive into engagement with service users to ensure care is accessible and close to home (M1).</li> <li>Gestational Diabetes – targeted healthy eating and physical activity interventions (M2)</li> <li>Doulas (M3)</li> <li>Maternity Mental Health (M4)</li> </ul>	Maternity Board



No	National Planning Objective	Baseline position	Anticipated Position March 2024	Interventions to support achievement	Board Overseeing Progress				
18	<b>Maternity</b> - Increase fill rates against funded establishment for maternity staff	Q3 2022 data: Midwifery workforce 342.21 WTE Obstetric workforce 87.82 WTE Neonatal nurses 128.32 WTE Neonatal consultants 11.5 WTE Aesthetic workforce 9 sessions per week	Midwifery workforce – 363.36 WTE Obstetric workforce - 91.62 WTE Neonatal nurses - 151.97 WTE Neonatal consultants – 13 WTE Aesthetic workforce – 12 sessions per week	As a system we are focused on implementing the recommendations through the single delivery plan including the workforce element	Maternity Board				
19	Use of Resources - Deliver a balanced net system financial position for 2023/24	Description of plan can be fo	Description of plan can be found in the main HLP						
20	Workforce - Improve retention and staff attendance through a systematic focus on all elements of the NHS People Promise			inated by Strategic One Workforce Board					
21	Mental Health - Improve access to mental health support for children and young people in line with the national ambition for 345,000 additional individuals aged 0-25 accessing NHS funded services (compared to 2019)	8990 rolling 12 months	8800 rolling 12 months	<ul> <li>Compassionate Leeds - identifies areas where our current systems are failing to provide the intervention and support that children and families need which align to the themes of improvement identified through the national Early Help Review. (CYP1)</li> <li>Prevention/timely access to services (CYP3)</li> </ul>	Children and Young People's Board				



No	National Planning Objective	Baseline position	Anticipated Position March 2024	Interventions to support achievement	Board Overseeing Progress
22	Mental Health - Increase the number of adults and older adults accessing IAPT treatment	7212 (22/23 – Q4)	7202	<ul> <li>Working to reduce waiting times to access NHS Talking Therapies (MH4)</li> </ul>	Severe Mental Illness board
23	Mental Health - Achieve a 5% year on year increase in the number of adults and older adults supported by community mental health services	10,275 (February 23)	11,693	<ul> <li>Community Mental Health Transformation - Mobilisation of new integrated model of care for community mental health with Local Care Partnerships and PCNs (MH1)</li> <li>Community Mental Health Transformation - Developing and increasing capacity in psychological therapies for people with SMI and more complex needs (MH2)</li> <li>Community Mental Health Transformation – Developing and testing new workforce roles (MH3)</li> <li>Early intervention in psychosis pathway - Further develop EIP to incorporate identification and intervention for those with at-risk mental states (MH7)</li> </ul>	Severe Mental Illness board
24	<b>Mental Health -</b> Work towards eliminating inappropriate adult acute out of area placements	663 bed days (Q2 22/23)	450 bed days	<ul> <li>Community Mental Health Transformation - Mobilisation of new integrated model of care for community mental health with Local Care Partnerships and PCNs (MH1)</li> <li>Community Mental Health Transformation - Developing and increasing capacity in psychological therapies for people with SMI and more complex needs (MH2)</li> <li>Community Mental Health Transformation – Developing and testing new workforce roles (MH3)</li> <li>Review and evaluation of MH crisis provision and models of crisis alternatives &amp; crisis pathway redesign (MH5)</li> </ul>	Severe Mental Illness board
25	<b>Mental Health -</b> Recover the dementia diagnosis rate to 66.7%	68.7% (March 23)	68.5%	<ul> <li>Practices to review their dementia prevalence rate and identify patients at clinical risk of dementia and offer assessment and referral (QIS) (PRI4)</li> </ul>	Severe Mental Illness board and Frailty board
26	Mental Health - Improve access to perinatal mental health services	770 (March 23)	863	Maternity Mental Health Service (M4)	Maternity Board and Mental Health Board



No	National Planning Objective	Baseline position	Anticipated Position March 2024	Interventions to support achievement	Board Overseeing Progress	
27	People with a learning disability and autistic people - Ensure 75% of people aged over 14 on GP learning disability registers receive an annual health check and health action plan by March 2024	83% (March 23)	75 %	<ul> <li>Annual health checks for people with LD - Focus on those patients who have not received an annual health check in previous 18 months (QIS) (PRI3)</li> </ul>	Primary Care Board	
28	People with a learning disability and autistic people - Reduce reliance on inpatient care, while improving the quality of inpatient care, so that by March 2024 no more than 30 adults with a learning disability and/or who are autistic per million adults and no more than 12–15 under 18s with a learning disability and/or who are autistic per million under 18s are cared for in an inpatient unit	istic commissioned beds (22/23 Q3) the ICB and 11 NHSE / Provider collaborative) nt (22/23 Q3) provider collaborative) provider collaborative) pro		No new initiatives planned for the next 12 months although an initiative focused on LD/Autism step-up crisis alternative is in the process of being scoped	People with a Learning Disability and Neurodiversity board	
29	Prevention and Health Inequalities - Increase percentage of patients with hypertension treated to NICE guidance to 77% by March 2024	65.9% (22/23 Q4)	77%	Multimorbidity (3 LTCs Plus MH) - delivery of CVD Steering Group Work (LTC5)	Long Term Conditions Board	



No	National Planning Objective	Baseline position	Anticipated Position March 2024	Interventions to support achievement	Board Overseeing Progress
30	Prevention and Health Inequalities - Increase the percentage of patients aged between 25 and 84 years with a CVD risk score greater than 20 percent on lipid lowering therapies to 60%	63.9% (22/23 Q4)	60%	<ul> <li>InHIP project delivery - WY/AHSN funded Health Inequalities project (LTC7)</li> <li>STF Project Lipids - Project delivery on behalf of WY and Leeds (LTC8)</li> </ul>	Long Term Conditions Board
31	Prevention and Health Inequalities - Continue to address health inequalities and deliver on the Core20PLUS5 approach	Current performance not available	No specific target yet	<ul> <li>Waiting well for Planned Care (PC13)</li> <li>LCP community grants, Social Prescribing, SP community of practice, digital health hubs (HA3).</li> <li>Social Prescribing in A&amp;E home plus; unplanned care for healthy adults (HA4)</li> <li>Compassionate Leeds (CYP1)</li> <li>Prevention/timely access to services for children and young people (CYP3)</li> <li>Out of Hospital Project for those with no fixed abode / multiple complex disadvantages (HA1)</li> <li>Women's health programme (HA2)</li> </ul>	Within the scope of all boards



### Appendix Two - Leeds Operational Plan implementation

The following pages describe initiatives that our population and care delivery boards will be overseeing implementation or continued implementation of over the next year to impact on either our place goals, West Yorkshire 10 Ambitions or NHS National Objectives.

#### Implementation Plan 23/24 Cancer

No	Workstream / Project	Description	Related Population Outcome	Impact on Place Goals	Impact on West Yorkshire 10 Ambitions	Impact on NHS National Objective	Timescales for Implementation
CAN1	Earlier Diagnosis - Implement FIT	Agreeing and implementing a pathway change to incorporate faecal immunochemical test (FIT) testing within the Lower GI 2 Week Wait (2WW) pathway	People with cancer in Leeds will be diagnosed earlier when evidence shows this to be beneficial	Goal 2 – Increase early identification and intervention	Early Diagnosis Rates for Cancer	Meet the cancer faster diagnosis standard by March 2024 Increase the percentage of cancers diagnosed at stages 1 and 2	Start date: July 2023
CAN2	Earlier Diagnosis - Pinpoint	Evaluation of the Pinpoint blood test which aims to use biomarkers, patient history and demographic to create a cancer risk score for patients attending primary care with symptoms.	People with cancer in Leeds will be diagnosed earlier when evidence shows this to be beneficial	Goal 2 – Increase early identification and intervention	Early Diagnosis Rates for Cancer	Increase the percentage of cancers diagnosed at stages 1 and 2	Start date: April 2022
CAN3	Earlier Diagnosis - Teledermatology	Rollout of new cameras for teledermatology in primary care. Work is ongoing to identify funding to also replace dermatascopes and to create a larger pool of camera stock	People with cancer in Leeds will be diagnosed earlier when evidence shows this to be beneficial	Goal 2 – Increase early identification and intervention	Early Diagnosis Rates for Cancer	Meet the cancer faster diagnosis standard by March 2024 Increase the percentage of cancers diagnosed at stages 1 and 2	Start date: June 2023
CAN4	Earlier Diagnosis – Open Access Chest x-ray	Re-starting of the open access chest x-ray service for patients with concerns around lung cancer symptoms. The re-launch will be accompanied by a publicity campaign to ensure that as many people as possible can benefit from the service.	People with cancer in Leeds will be diagnosed earlier when evidence shows this to be beneficial	Goal 1 - Reduce avoidable unplanned care utilisation across health settings through a focus on keeping people well	Early Diagnosis Rates for Cancer	Meet the cancer faster diagnosis standard by March 2024 Increase the percentage of cancers diagnosed at stages 1 and 2	Start date: September 2023



No	Workstream / Project	Description	Related Population Outcome	Impact on Place Goals	Impact on West Yorkshire 10 Ambitions	Impact on NHS National Objective	Timescales for Implementation
CAN5	Earlier Diagnosis – Practice Nurse Training enable to request chest x- rays	Training to enable practice nurses to access ICE and request chest x-rays for patients for whom they have a concern of lung cancer. This will cut down on the need for GPs to make these referrals and for patients to reattend following a nurse appointment	People with cancer in Leeds will be diagnosed earlier when evidence shows this to be beneficial	Goal 2 – Increase early identification and intervention	Early Diagnosis Rates for Cancer	Meet the cancer faster diagnosis standard by March 2024 Increase the percentage of cancers diagnosed at stages 1 and 2	Start date: April 2023
CAN6	Earlier Diagnosis – Brain and central nervous pathway	Work to develop a straight to test pathway for brain 2 week wait referrals	People with cancer in Leeds will be diagnosed earlier when evidence shows this to be beneficial	Goal 2 – Increase early identification and intervention	Early Diagnosis Rates for Cancer	Meet the cancer faster diagnosis standard by March 2024 Increase the percentage of cancers diagnosed at stages 1 and 2	Start date: June 2023
CAN7	Screening and Prevention - Primary Care Screening Champions	Funding to pay for protected time for individuals in the 45 most deprived practices in Leeds to put in place programmes to encourage increased uptake of cervical and bowel screening amongst their patient populations	People living with cancer will receive person centred care	Goal 2 – Increase early identification and intervention	Early Diagnosis Rates for Cancer	N/A	Start date: April 2023
CAN8	Person Centred Care – Breast Pain Clinic	Implementation of a specific breast pain clinic to ensure that patients who are suffering from breast pain but who otherwise do not meet the 2 week wait (2ww) criteria for referral are able to access advice, support, and treatment as necessary	People living with cancer will receive person centred care	Goal 2 – Increase early identification and intervention	Early Diagnosis Rates for Cancer	Increase the percentage of cancers diagnosed at stages 1 and 2	Start date: Oct 22
CAN9	Person Centred Care – Pre-hab	Launch of a service funded by Macmillan to ensure that patients undergoing cancer treatment are physically prepared and fit enough to withstand the treatment that they are due to	People living with cancer will receive person centred care	N/A	Early Diagnosis Rates for Cancer	N/A	Start date: June 2023



No	Workstream / Project	Description	Related Population Outcome	Impact on Place Goals	Impact on West Yorkshire 10 Ambitions	Impact on NHS National Objective	Timescales for Implementation
		undergo and that patients maintain a healthy lifestyle after treatment. This will help to ensure that as many treatments as possible are successful					
CAN10	Person Centred Care – 2 week wait (2ww) frailty assessment clinics	Developing frailty clinics to assess frail patients who have been referred on the 2ww pathway (starting with Lower GI) to ensure that they are fit for investigations, that they are aware of what pathways entail and that they want to continue with diagnosis and treatment.	People living with cancer will receive person centred care	Goal 1 - Reduce avoidable unplanned care utilisation across health settings through a focus on keeping people well	N/A	Meet the cancer faster diagnosis standard by March 2024 Cancer - Continue to reduce the number of patients waiting over 62 days	Start date: October 2022
CAN11	LTHT Transformation Programmes	A range of programmes being led within LTHT by the Corporate Cancer Team, including: Lung screening, MDT streamlining, Cardio- Oncology, Pelvic Exenteration, patient education programmes, end of treatments summaries, health needs assessments/ cancer care reviews Optimal Pathways: Head & Neck, Gynae, Prostate, Bladder, Lung, Skin, Colorectal, Upper Gl, Pancreas	People will receive the safest and most effective cancer treatments that are available	N/A	Early Diagnosis Rates for Cancer	Meet the cancer faster diagnosis standard by March 2024 Cancer - Continue to reduce the number of patients waiting over 62 days Increase the percentage of cancers diagnosed at stages 1 and 2	Start date: Across 2023

Implementation Plan 23/24 Children and Young People



No	Workstream / Project	Description	Related Population Outcome	Impact on Place Goals	Impact on West Yorkshire 10 Ambitions	Impact on NHS National Objective	Timescales for Implementation
CYP1	Keeping Children Safe From Harm – Compassionate Leeds	The Compassionate Leeds case identifies areas where our current systems are failing to provide the intervention and support that children and families need which align to the themes of improvement identified through the national Early Help Review. The case develops our response to supporting our most vulnerable cohorts of children and young people with the ultimate aim of addressing the impact of trauma and adverse life experiences. There are 7 discreet projects that sit within the case: 1. Integrated Trauma Resource Team 2. Futures 3. Community mental health offer 4. Child and Family hubs 5. Cluster based neurodevelopmental support 6. Neurodevelopment assessment and training for children looked after 7. Therapy for adolescents on the edge of care.	Children are safe from harm	Goal 2 – Increase early identification and intervention	We will increase the years of life that people live in good health Halt the trend in childhood obesity	Improve access to mental health support for children and young people in line with the national ambition for 345,000 additional individuals aged 0-25 accessing NHS funded services Continue to address health inequalities and deliver on the Core20PLUS5 approach	Start date: June 2023
CYP2	Children's System Flow	Aim to deliver better system flow for children, which creates a proactive and reactive model of population health management, in which children are seen earlier, and in the most appropriate location. The case describes an approach to system flow in two parts:	Children in Leeds are healthy	Goal 1 - Reduce avoidable unplanned care utilisation across health settings through a focus on keeping people well	We will increase the years of life that people live in good health	Reduce unnecessary GP appointments and improve patient experience by streamlining direct access and setting up local pathways for direct referrals	Start date: April 2023



No	Workstream / Project	Description	Related Population Outcome	Impact on Place Goals	Impact on West Yorkshire 10 Ambitions	Impact on NHS National Objective	Timescales for Implementation
CYP3		1.Children's Care in the Community         1a. Child and Family         Community Hubs         1b. Children's Ambulatory         Paediatric Service (CAPS)         2.Optimisation of the         Children's Assessment and         Treatment (CAT) Unit         2a. Healthier at Home         2b. Community IV antibiotics         service         2c. Other virtual wards         This is all underpinned by an         expansion of the CAT         workforce which also enables         better optimisation of the CAT         rota.         Several projects are included         within this workstream to         ensure children and young         people receive timely access         to community based mental         health services these also         involve a number of thematic         reviews to ensure best value.         These include:         - Role out of the Mental Health         Support Teams         - Review of our third sector	•	Goal 2 – Increase early identification and intervention	Yorkshire 10	Improve access to mental health support for children and young people in line with the national ambition for 345,000 additional individuals aged 0-25 accessing NHS funded services Continue to address health inequalities and deliver on the	
		SEMH offer (The Market Place and Leeds Mind (THRU)) - Review of our locality-based support offer (including MindMate Wellbeing cluster support) - Review of the digital support offer				Core20PLUS5 approach	

Page 64



No	Workstream / Project	Description	Related Population Outcome	Impact on Place Goals	Impact on West Yorkshire 10 Ambitions	Impact on NHS National Objective	Timescales for Implementation
EoL1	Advanced Care Planning (ACP). End of Life	<ul> <li>Launch of new public ACP guide with Public Health 'What if Things Change'.</li> <li>Full review of system wide ACP training</li> </ul>	People approaching the end of their life are recognised and supported on time All people approaching the end of life receive high quality, well- coordinated care at the right place at the right time and with the right people	Goal 2 – Increase early identification and intervention	N/A	N/A	Start date: April 2023
EoL2	Early Identification - End of Life – TIMELY Recognition Tool project	Progress trial in Systm1 practices. Engagement with practices regarding outcomes of trial, and its use in supporting early recognition of people nearing the end of their life. Academic validation.	People approaching the end of their life are recognised and supported on time	Goal 2 – Increase early identification and intervention	N/A	N/A	Start date: Q4 23/24
EoL3	End of Life Education Programme	Clinical educator funded for 12 months by the Leeds Palliative Care Network to train 2,000 clinical support workers.	All people approaching the end of life receive high quality, well- coordinated care at the right place at the right time and with the right people People approaching the end of life and their carers are able to talk about death with those close to them and in their communities. They feel their loved ones are well supported during and after their care.	Goal 1 - Reduce avoidable unplanned care utilisation across health settings through a focus on keeping people well	N/A	N/A	Start date: June 2023

Implementation Plan 23/24 Frailty



No	Workstream / Project	Description	Related Population Outcome	Impact on Place Goals	Impact on West Yorkshire 10 Ambitions	Impact on NHS National Objective	Timescales for Implementation
FR1	Proactive care - National Anticipatory Care Framework (now Proactive Care Framework)	National Framework - Proactive Care Framework: provision of proactive, personalised health & care for people with multiple long-term conditions	Identifying and supporting all people in this population group and assessing their needs and assets, as an individual and as a carer Reducing avoidable disruption to people's lives as a result of contact with services	1 - Reduce avoidable unplanned care utilisation across health settings through a focus on keeping people well	N/A	N/A	Start date: Oct – Dec 2023
FR2	Proactive care - Restore 2 & stumble training	Training for care home staff in soft signs of deterioration and falls management	Identifying and supporting all people in this population group and assessing their needs and assets, as an individual and as a carer	1 - Reduce avoidable unplanned care utilisation across health settings through a focus on keeping people well	N/A	N/A	Start date: April 2023
FR3	Proactive care – Frailty Training	In year funding - frailty training days led by community geriatrician for health and social care staff plus bespoke training for care home staff	Identifying and supporting all people in this population group and assessing their needs and assets, as an individual and as a carer	2 - Increase early identification and intervention (of both risk factors and actual physical and mental illness)	N/A	N/A	Start date: June 2023

### Implementation Plan 23/24 Home First Programme – linked to Frailty Board

No	Workstream / Project	Description	Related Population Outcome	Impact on Place Goals	Impact on West Yorkshire 10 Ambitions	Impact on NHS National Objective	Timescales for Implementation
HF1	Enhanced Care at Home - Improving our urgent community offer to support people at home and reduce	Home Ward (virtual ward) Remote Health Monitoring Quick Response (urgent or crisis response) – 2-hour element Emergency Cover for Carers (emergency carer support)	N/A	1 - Reduce avoidable unplanned care utilisation across health settings through a focus on keeping people well	N/A	Consistently meet or exceed the 70% 2-hour urgent community response (UCR) standard Improve A&E waiting times so that no less	Start date: May 2023



No	Workstream / Project	Description	Related Population Outcome	Impact on Place Goals	Impact on West Yorkshire 10 Ambitions	Impact on NHS National Objective	Timescales for Implementation
	unplanned admissions	Rapid Response to Falls Home Comfort Also includes early intervention – how we reduce avoidable admissions and attendances at hospital.				than 76% of patients are seen within 4 hours by March 2024 with further improvement in 2024/25	
HF2	Active Recovery at Home - Increasing the number of people who are able to be supported at home following hospital discharge	Combining the current Reablement & National Housing Trust (NHT) services Expanding the offer of these combined services to support more people at home	N/A	1 - Reduce avoidable unplanned care utilisation across health settings through a focus on keeping people well	N/A	Reduce adult general and acute (G&A) bed occupancy to 92% or below Improve A&E waiting times so that no less than 76% of patients are seen within 4 hours by March 2024 with further improvement in 2024/25	Start date: May 2023
HF3	Rehab and Recovery Beds - optimising and recommissioning intermediate care beds in Leeds	Reducing our reliance on spot purchased beds Optimising the current CCB to reduce length of stay Designing the model for and recommissioning the rehab and recovery beds in Leeds to a reduced number	N/A	1 - Reduce avoidable unplanned care utilisation across health settings through a focus on keeping people well	N/A	Reduce adult general and acute (G&A) bed occupancy to 92% or below Improve A&E waiting times so that no less than 76% of patients are seen within 4 hours by March 2024 with further improvement in 2024/25	Start date: May 2023
HF4	Transfers of Care - streamlining our transfers of care between acute and intermediate care services to reduce the non-value-added time	As per workstream title, final details in development	N/A	1 - Reduce avoidable unplanned care utilisation across health settings through a focus on keeping people well	N/A	Reduce adult general and acute (G&A) bed occupancy to 92% or below Improve A&E waiting times so that no less than 76% of patients are seen within 4 hours by March 2024 with further improvement in 2024/25	Start date: May 2023

Implementation Plan 23/24 Healthy Adults



No	Workstream / Project	Description	Related Population Outcome	Impact on Place Goals	Impact on West Yorkshire 10 Ambitions	Impact on NHS National Objective	Timescales for Implementation
HA1	System Flow Health Inclusion - Out of Hospital Project for those with no fixed abode / multiple complex disadvantages	This workstream has several parts: A) defined service spec for matrix transfer of care teams for vulnerable adults B) Development work on scaling up 9 temporary housing unit beds as part of current out of hour project, what does good look like? What could excellent look like? C) Emerging work on those on prison release pathways who end up in LYPFT shortly after release	People in Leeds live well, and have a standard of living which supports their health and wellbeing	1 - Reduce avoidable unplanned care utilisation across health settings through a focus on keeping people well	Increase the years of life that people live in good health	Reduce adult general and acute (G&A) bed occupancy to 92% or below Continue to address health inequalities and deliver on the Core20PLUS5 approach	Start date: New Housing Workers in Transition of Care – July 2023
HA2	Women's Health – Healthy Adults	A life course approach to women's health reduces pressures on waiting lists (gynaecology some of the longest waiters and second most used service in planned care) and increases overall health of women. Focus on pelvic floor health, endometriosis and menopause pathways also link to mental health of women	People in Leeds will be physically healthy	2 - Increase early identification and intervention (of both risk factors and actual physical and mental illness)	Increase the years of life that people live in good health	Maternity - Make progress towards the national safety ambition to reduce stillbirth, neonatal mortality, maternal mortality and serious intrapartum brain injury Continue to address health inequalities and deliver on the Core20PLUS5 approach	Start date: TBC
HA3	Community Strengths – Local Care Partnership (LCP) community grants, Social Prescribing (SP) community of practice, digital health hubs.	<ul> <li>Community Grants Scheme:</li> <li>8 LCP funded to define, develop and implement hyper local health and wellbeing intervention</li> <li>Social Prescribing: Proactive person-centred approach to working with people in their communities to address non- clinical health and wellbeing needs, and to connect with services to address WDH</li> </ul>	People in Leeds will be mentally and physically healthier for longer and where needed, supported to live well.	1 - Reduce avoidable unplanned care utilisation across health settings through a focus on keeping people well	Increase the years of life that people live in good health	Continue to address health inequalities and deliver on the Core20PLUS5 approach Reduce unnecessary GP appointments and improve patient experience by streamlining direct access and setting up	Start date: LCP Grants – March 23 Social Prescribing – March 23 SP Community of Practice – TBC Digital Health Hubs – March 23



No	Workstream / Project	Description	Related Population Outcome	Impact on Place Goals	Impact on West Yorkshire 10 Ambitions	Impact on NHS National Objective	Timescales for Implementation
		<ul> <li>Working hyperlocal to develop and pilot a social prescribing community of practice that bring together disparate parts of the system under a shared purpose.</li> <li>Community hubs delivering support in and with communities experiencing the greatest health inequalities to enable connection with health and care services using digital means</li> </ul>				local pathways for direct referrals	
HA4	System Flow Healthy Adults - Social Prescribing (SP) in A&E home plus; unplanned care for healthy adults	Pilot project with SP embedded in A&E working with repeat high intensity users of the service. - Home Plus, The Home Independence & Warmth Service (branded as Home Plus (Leeds)) is aimed at enabling and maintaining independent living through improving health at home. It does this through addressing: · risk of falling · energy efficiency and affordability · warmth and condensation / damp · hazards relating to electrics, plumbing and gas that require repairs - data driven approach to understand unplanned care usage by the Healthy Adults segment. Data cut by method of attendance, conveyancing rates, admission conditions, non-admission conditions. All to be cut by age, gender, ethnicity, Indices of multiple deprivation (IMD)/ Primary Care Network (PCN).	People in Leeds will be mentally and physically healthier for longer and where needed, supported to live well.	1 - Reduce avoidable unplanned care utilisation across health settings through a focus on keeping people well	Increase the years of life that people live in good health	Continue to address health inequalities and deliver on the Core20PLUS5 approach Improve A&E waiting times so that no less than 76% of patients are seen within 4 hours by March 2024	Start date: - SP in A&E - March 23 Home Plus - March 23 Unplanned care for HA - October 23

Implementation Plan 23/24 Long Term Conditions



No	Workstream / Project	Description	Related Population Outcome	Impact on Place Goals	Impact on West Yorkshire 10 Ambitions	Impact on NHS National Objective	Timescales for Implementation
LTC1	Multimorbidity (3 Long Term Conditions (LTC) Plus Mental Health) -	Digital - remote monitoring implementation for 3 plus LTCs and mental health	People with a LTC take an active role in managing and improving their condition and the prevention of future multi- morbidities	1 - Reduce avoidable unplanned care utilisation across health settings through a focus on keeping people well	N/A	Reduce unnecessary GP appointments and improve patient experience by streamlining direct access and setting up local pathways for direct referrals	Start date: September 23
LTC2	Multimorbidity (3 Long Term Conditions Plus Mental Health)) - Long Covid review and rehabilitation model development	Long Covid review and rehabilitation model development	N/A	1 - Reduce avoidable unplanned care utilisation across health settings through a focus on keeping people well	N/A	Reduce unnecessary GP appointments and improve patient experience by streamlining direct access and setting up local pathways for direct referrals	Start date: In development
LTC3	Multimorbidity (3 Long Term Conditions (LTC) Plus Mental Health) – delivery of respiratory Steering Group Work	MART - Implementation of AZ work with target 3 Primary Care Networks Expansion of pulmonary rehab Spirometry next steps	I'm as healthy and as well as I can be with my LTCs	1 - Reduce avoidable unplanned care utilisation across health settings through a focus on keeping people well	N/A	Reduce unnecessary GP appointments and improve patient experience by streamlining direct access and setting up local pathways for direct referrals	Start date: January 23
LTC4	Multimorbidity (3 Long Term Conditions (LTC) Plus Mental Health) - delivery of Diabetes Steering Group Work	Conclude local diabetes remission pilot (learnings blend with Integrated weight management model) Facilitation of NHS Diabetes Prevention Programme (NDPP) referrals Treatment and care implementation and continuous glucose monitoring implementation	I'm as healthy and as well as I can be with my LTCs	1 - Reduce avoidable unplanned care utilisation across health settings through a focus on keeping people well	N/A	Reduce unnecessary GP appointments and improve patient experience by streamlining direct access and setting up local pathways for direct referrals	Start date: - January 22
LTC5	Multimorbidity (3 Long Term Conditions Plus Mental Health)) - delivery of cardiovascular disease (CVD) Steering Group Work	Coordination of hypertension and lipids work Heart failure work exit Anticoagulation next steps	I'm as healthy and as well as I can be with my LTCs	1 - Reduce avoidable unplanned care utilisation across health settings through a focus on keeping people well	N/A	Increase percentage of patients with hypertension treated to NICE guidance to 77% by March 2024	Start date: - January 22
LTC6	Multimorbidity (3 Long Term Conditions Plus Mental Health) -	CNRS Phase 1 implementation and phase 2 business case development, FND pathway mapping and next steps	I'm as healthy and as well as I can be with my LTCs	1 - Reduce avoidable unplanned care utilisation across	N/A	N/A	Start date: October 22



Νο	Workstream / Project	Description	Related Population Outcome	Impact on Place Goals	Impact on West Yorkshire 10 Ambitions	Impact on NHS National Objective	Timescales for Implementation
	delivery of Neurology Steering Group Work			health settings through a focus on keeping people well			
LTC7	Lipids - Innovation for Healthcare Inequalities Programme (InHIP) project delivery	West Yorkshire/Academic Health Science Network funded Health Inequalities project	N/A	2 - Increase early identification and intervention (of both risk factors and actual physical and mental illness)	N/A	Increase the percentage of patients aged between 25 and 84 years with a CVD risk score greater than 20 percent on lipid lowering therapies to 60%	Start date: July 23
LTC8	Lipids – System Transformation Fund Project Lipids	Project delivery on behalf of West Yorkshire and Leeds	N/A	2 - Increase early identification and intervention (of both risk factors and actual physical and mental illness)	N/A	Increase the percentage of patients aged between 25 and 84 years with a CVD risk score greater than 20 percent on lipid lowering therapies to 60%	Start date: July 23
LTC9	Home Oxygen - Delivery of home oxygen contract across Yorkshire and Humber	Delivery of home oxygen contract across West Yorkshire (WY) plus implementation of WY Quality, Innovation, Productivity and Prevention (QIPP) with VAT legal change granted	N/A	2 - Increase early identification and intervention (of both risk factors and actual physical and mental illness)	N/A	Increase the percentage of patients aged between 25 and 84 years with a CVD risk score greater than 20 percent on lipid lowering therapies to 60%	Start date: July 23
LTC10	Integrated Weight Management	Options appraisal if Integrated Weight Management is not supported	People with a LTC take an active role in managing and improving their condition and the prevention of future multi- morbidities	2 - Increase early identification and intervention (of both risk factors and actual physical and mental illness)	N/A	Reduce unnecessary GP appointments and improve patient experience by streamlining direct access and setting up local pathways for direct referrals	Start date: July 23

Implementation Plan 23/24 Maternity



No	Workstream / Project	Description	Related Population Outcome	Impact on Place Goals	Impact on West Yorkshire 10 Ambitions	Impact on NHS National Objective	Timescales for Implementation
M1	MNVP (Maternity and Neonatal Voices Partnership)	Deep dive into engagement with service users to ensure care is accessible and close to home. Work with LTHT on staff satisfaction survey's / staff feedback	People receive personalised maternity care People receive the support they need to improve or maintain their emotional wellbeing Safe and effective high-quality maternity care is accessible for everyone People are prepared for parenthood	2 - Increase early identification and intervention (of both risk factors and actual physical and mental illness)	Achieve a 50% reduction in stillbirths, neonatal deaths, brain injuries and a reduction in maternal morbidity and mortality by 2025	Maternity - Make progress towards the national safety ambition to reduce stillbirth, neonatal mortality, maternal mortality and serious intrapartum brain injury	Start date: May 2023
M2	Gestational Diabetes	Provide targeted healthy eating and physical activity interventions, infant feeding support, future pregnancy planning education, and deliver community-based group peer support sessions to manage diabetes and unhealthy maternal weight	People receive personalised maternity care People receive the support they need to improve or maintain their emotional wellbeing Safe and effective high-quality maternity care is accessible for everyone People are prepared for parenthood	2 - Increase early identification and intervention (of both risk factors and actual physical and mental illness)	Achieve a 50% reduction in stillbirths, neonatal deaths, brain injuries and a reduction in maternal morbidity and mortality by 2025	Maternity - Make progress towards the national safety ambition to reduce stillbirth, neonatal mortality, maternal mortality and serious intrapartum brain injury	Start date: May 2023
M3	Doula's	Health Inequalities non recurrent funding was used to mobilise the Leeds doula service. This would require further funding from September 2023 (identified in the health inequalities in community pre value proposition). The maternity population board though their logic models have identified this as a key priority to ensure "people received personalised maternity care safely"	Families and babies are supported to achieve optimum physical health.	2 - Increase early identification and intervention (of both risk factors and actual physical and mental illness	Achieve a 50% reduction in stillbirths, neonatal deaths, brain injuries and a reduction in maternal morbidity and mortality by 2025	Maternity - Make progress towards the national safety ambition to reduce stillbirth, neonatal mortality, maternal mortality and serious intrapartum brain injury	Start date: July 2023



No	Workstream / Project	Description	Related Population Outcome	Impact on Place Goals	Impact on West Yorkshire 10 Ambitions	Impact on NHS National Objective	Timescales for Implementation
M4	Maternity Mental Health (for West Yorkshire)	The aim of MMHS is to fill the gap not already met by other services and provide support to women experiencing moderate to severe or complex mental health difficulties, including trauma relating to their birth experience, fear of birth itself (tokophobia), and trauma relating to pregnancy and baby loss (including loss through removal into social care).	People receive personalised maternity care safely People receive the support they need to improve or maintain their emotional wellbeing	1 - Reduce avoidable unplanned care utilisation across health settings through a focus on keeping people well	Achieve a 50% reduction in stillbirths, neonatal deaths, brain injuries and a reduction in maternal morbidity and mortality by 2025	Maternity - Make progress towards the national safety ambition to reduce stillbirth, neonatal mortality, maternal mortality and serious intrapartum brain injury Improve access to perinatal / mental health services	Start date: May 2023

## Implementation Plan 23/24 Mental Health

No	Workstream / Project	Description	Related Population Outcome	Impact on Place Goals	Impact on West Yorkshire 10 Ambitions	Impact on NHS National Objective	Timescales for Implementation
MH1	Community Mental Health Transformation - Mobilisation of new integrated model of care for community mental health with Local Care Partnerships (LCPs) and Primary Care Networks (PCNs)	Piloting and testing of newly designed multiagency integrated MH hub model in 3 local care partnership areas (4 PCNs) ahead of phased roll out across all LCP/PCNs in Leeds	People's quality of life will be improved by timely access to appropriate mental health information, support and services	N/A	Reduce the gap in life expectancy for people with Mental Health Conditions	Achieve a 5% year on year increase in the number of adults and older adults supported by community mental health services Work towards eliminating inappropriate adult acute out of area placements	Start date: July 2022
MH2	Community Mental Health Transformation – psychological therapies	Developing and increasing capacity in psychological therapies for people with SMI and more complex needs	People's quality of life will be improved by timely access to appropriate mental health information, support and services	N/A	Reduce the gap in life expectancy for people with Mental Health Conditions	Achieve a 5% year on year increase in the number of adults and older adults supported by community mental health services	Start date: April 2023



Νο	Workstream / Project	Description	Related Population Outcome	Impact on Place Goals	Impact on West Yorkshire 10 Ambitions	Impact on NHS National Objective	Timescales for Implementation
						Work towards eliminating inappropriate adult acute out of area placements	
МНЗ	Community Mental Health Transformation - Developing and testing new workforce roles	Including within primary care (including Additional Roles Reimbursement Scheme roles) and in the 3rd sector	People's quality of life will be improved by timely access to appropriate mental health information, support and services	N/A	Reduce the gap in life expectancy for people with Mental Health Conditions	Achieve a 5% year on year increase in the number of adults and older adults supported by community mental health services Work towards eliminating inappropriate adult acute out of area placements	Start date: Commenced in 22/23 and progressing to full delivery within new model of care from Q2 23/24.
MH4	Improving Access to Psychological Therapy (IAPT)	Working to reduce waiting times to access NHS Talking Therapies	People's quality of life will be improved by timely access to appropriate mental health information, support and services	N/A	Reduce the gap in life expectancy for people with Mental Health Conditions	Increase the number of adults and older adults accessing IAPT treatment	Start date: 2022/23, in progress
MH5	Mental Health Crisis - Review and evaluation of Mental Health crisis provision and models of crisis alternatives	Undertaking a deep dive analysis of value and outcomes being delivered in our crisis services pathway, to help inform how we can, reduce the inequalities in access, and improve the experience and outcomes for people accessing support, making the best use of available resources.	People's quality of life will be improved by timely access to appropriate mental health information, support and services	N/A	Reduce the gap in life expectancy for people with Mental Health Conditions	Work towards eliminating inappropriate adult acute out of area placements	Start date: June 23
MH6	Community Mental Health Transformation - Physical Health Severe Mental Illness (SMI)	Further develop outreach and pathways improve access to physical health checks and interventions for people with SMI	N/A	2 - Increase early identification and intervention (of both risk factors and actual physical and mental illness)	Reduce the gap in life expectancy for people with Mental Health Conditions	N/A	Start date: Q4 22/23 testing outreach models in early implementer sites for new model of care
MH7	Community Mental Health Transformation - Early intervention in psychosis pathway	Further develop Early Intervention in Psychosis (EIP) to incorporate identification and intervention for those with at-risk mental states.	N/A	2 - Increase early identification and intervention (of both risk factors and actual	Reduce the gap in life expectancy for people with Mental Health Conditions	Achieve a 5% year on year increase in the number of adults and older adults supported	Start date: April 2023 (investment for ARRS pathway in Q3 22/23 for



No	Workstream / Project	Description	Related Population Outcome	Impact on Place Goals	Impact on West Yorkshire 10 Ambitions	Impact on NHS National Objective	Timescales for Implementation
				physical and mental illness)		by community mental health service	recruitment- recurrent investment for delivery from 1 April 23)
MH8	Mental Health Crisis – Street Triage	Implementation and evaluation of new delivery model for Street Triage	N/A	1 - Reduce avoidable unplanned care utilisation across health settings through a focus on keeping people well	Reduce the gap in life expectancy for people with Mental Health Conditions	Work towards eliminating inappropriate adult acute out of area placements	Start date: Redesigned model implementation commenced April 2023

## Implementation Plan 23/24 Planned Care

No	Workstream / Project	Description	Related Population Outcome	Impact on Place Goals	Impact on West Yorkshire 10 Ambitions	Impact on NHS National Objective	Timescales for Implementation
PC1	Earlier Diagnosis - Community Diagnostic Centres (CDC)	Business case approved to develop 3 sites as part of the CDC model for Leeds, this will expand diagnostic capacity at Seacroft Hospital, Armley and Beeston medical centres for a range of diagnostic tests, including CT, MRI, plain film x-ray, ultrasound, phlebotomy.	Planned Care services are accessible to all regardless of who they are	2 - Increase early identification and intervention (of both risk factors and actual physical and mental illness)	N/A	Increase the percentage of patients that receive a diagnostic test within six weeks in line with the March 2025 ambition of 95% Deliver diagnostic activity levels that support plans to address elective and cancer backlogs and the diagnostic waiting time ambition	Start date: Implementation underway across all 3 x sites, to be delivering additional diagnostic activity by Q2 2023/24. Business Case for 23/24 & 24/25 submission due June 2023
PC2	Earlier diagnosis - LTHT Transformation Programme -Diagnostics	Multiple projects: - Delivery of 6 week wait recovery - Responsible requesting	N/A	2 - Increase early identification and intervention (of both risk factors and	N/A	Increase the percentage of patients that receive a diagnostic test within six weeks in line with	Start date: In progress



No	Workstream / Project	Description	Related Population Outcome	Impact on Place Goals	Impact on West Yorkshire 10 Ambitions	Impact on NHS National Objective	Timescales for Implementation
		<ul> <li>Opening new</li> <li>Pathology Estate</li> <li>Community Diagnostic</li> <li>Centres</li> <li>Launch Pathology Lab</li> <li>Information System</li> </ul>		actual physical and mental illness)		the March 2025 ambition of 95% Deliver diagnostic activity levels that support plans to address elective and cancer backlogs and the diagnostic waiting time ambition	
PC3	Managing Capacity and Elective Recovery - Covid Urgent Eyecare Service (CUES)	Service established August 2020 during Covid, mandated request by NHS England as routine eye screening had ceased. The service is delivered by Primary Eyecare Services Ltd, the lead for the network of 35 optical practices. Month on month increasing demand for service and evaluation evidencing impact on primary care and A&E services (to a lesser degree)	N/A	1 - Reduce avoidable unplanned care utilisation across health settings through a focus on keeping people well	N/A	Reduce unnecessary GP appointments and improve patient experience by streamlining direct access and setting up local pathways for direct referrals Improve A&E waiting times so that no less than 76% of patients are seen within 4 hours by March 2024 with further improvement in 2024/25	Start date: Service is already established however due to rising demand for service, review of usage and funding model to be undertaken to sustain the service longer term.
PC4	Managing Capacity and Elective Recovery – Ear, Nose and Throat (ENT) and Adult Hearing Loss re-procurement	Procurement of community services - new contract to be in place April 2024 Potential Quality, Innovation, Productivity and Prevention (QIPP) opportunities to be identified - longer term savings in bulk buying of hearing aids/ reduction in costs of replacement batteries as rechargeable etc	Planned Care services are accessible to all regardless of who they are	2 - Increase early identification and intervention (of both risk factors and actual physical and mental illness)	N/A	Eliminate waits of over 65 weeks for elective care by March 2024 (except where patients choose to wait longer or in specific specialties) Elective activity levels as a proportion of 19/20 activity reaching 108%	Start date: April 2024
PC5	Managing Capacity and Elective Recovery - Gastro re-procurement	Procurement of community services - new contract to be in place July 2024	Planned Care services are accessible to all regardless of who they are	2 - Increase early identification and intervention (of both risk factors and	N/A	Eliminate waits of over 65 weeks for elective care by March 2024 (except where patients choose to wait longer	Start date: July 2024



No	Workstream / Project	Description	Related Population Outcome	Impact on Place Goals	Impact on West Yorkshire 10 Ambitions	Impact on NHS National Objective	Timescales for Implementation
		Potential Quality, Innovation, Productivity and Prevention (QIPP) opportunities to be identified in current contract and for new services	People are supported whilst waiting for planned care services	actual physical and mental illness)		or in specific specialties) Increase the percentage of patients that receive a diagnostic test within six weeks in line with the March 2025 ambition of 95%	
PC6	Managing Capacity and Elective Recovery - Harmonisation Commissioning Policies	Contribution to ensuring commissioning policies and access to treatments is consistent and equitable across the Integrated Care Board (cuts across population and care delivery boards)	N/A	N/A	N/A	N/A	Start date: September 2023
PC7	Managing Capacity and Elective Recovery - LTHT Transformation Programme - Planned Care	Multiple projects: - Theatre Productivity - Day Case - Patient optimisation - Reducing non-elective pressures - BADS	N/A	N/A	N/A	N/A	Start date: In progress
PC8	Manging Capacity and Elective Recovery - Ophthalmology Re- procurement	Re-procurement of community-based ophthalmology services – Any Qualified Provider (AQP) window to be re- opened to extend current contracts for 1 year until 30/09/24. Review of services to identify Quality, Innovation, Productivity and Prevention (QIPP) opportunities – Single Point of Access Cataracts (in line with regional approach) - priorities TBC	People are supported whilst waiting for planned care services Planned Care services are accessible to all regardless of who they are	2 - Increase early identification and intervention (of both risk factors and actual physical and mental illness)	N/A	Eliminate waits of over 65 weeks for elective care by March 2024 (except where patients choose to wait longer or in specific specialties) Reduce unnecessary GP appointments and improve patient experience by streamlining direct access and setting up local pathways for direct referrals	Start date: October 2024
PC9	Outpatients Redesign - Increased use of Patient Initiated Follow Up (PIFU)	Converting appropriate patients from routine planned follow up, to follow up initiated by the	People are supported whilst waiting for planned care services	N/A	N/A	Elective activity levels as a proportion of 19/20 activity reaching 108%	Start date: In progress



No	Workstream / Project	Description	Related Population Outcome	Impact on Place Goals	Impact on West Yorkshire 10 Ambitions	Impact on NHS National Objective	Timescales for Implementation
		patient as clinically indicated.					
PC10	Outpatients (OP) Redesign - Advice and Guidance	Encouraging clinicians to seek advice and guidance on management and treatment of their patients from an appropriate specialist, so that their condition can be appropriately and safely managed without the need for OP referral	People are supported whilst waiting for planned care services	N/A	N/A	Reduce unnecessary GP appointments and improve patient experience by streamlining direct access and setting up local pathways for direct referrals Eliminate waits of over 65 weeks for elective care by March 2024 (except where patients choose to wait longer or in specific specialties)	Start date: In progress
PC11	Outpatients Redesign - Reduction in outpatient follow up (OPFU)	Supporting LTHT project team in developing and delivering phased reduction in OPFU activity by 25% (compared to 19/20 activity), through programme of Clinical Service Unit targeted benchmarking, identification of opportunities, and implementation.	People are supported whilst waiting for planned care services	N/A	N/A	Eliminate waits of over 65 weeks for elective care by March 2024 (except where patients choose to wait longer or in specific specialties Elective activity levels as a proportion of 19/20 activity reaching 108%	Start date: February 2023
PC12	Outpatients Redesign - LTHT Transformation Programme - Outpatients	Multiple projects: - Pathway optimisation, inc. reducing DNA/Canx, clinic utilisation, video/telephone consults, patient hub, estate optimisation - OP Quality and improvement, inc. standardisation of process, Robotic Process Automation (RPA), enhanced patient	N/A	N/A	N/A	N/A	Start date: February 2023



No	Workstream / Project	Description	Related Population Outcome	Impact on Place Goals	Impact on West Yorkshire 10 Ambitions	Impact on NHS National Objective	Timescales for Implementation
		information and patient interface					
PC13	Waiting support - Waiting well for Planned Care	Funding for 1 x Care Navigator/ Support worker (HI Funding) start date 2 May 2023. This scheme will target the most deprived people on elective surgical waiting lists to support them to wait well and to reduce the number of acute attendances whilst waiting for care. 4 x Primary Care Network areas where we are seeing the highest numbers of people presenting at A&E whilst they are on planned care waiting list – these are York Road/ Crossgates/ Middleton & Hunslet and Burmantofts/ Harehills and Richmond Hill.	People are supported whilst waiting for all planned care services People agree appropriate and realistic shared health goals, and actively participate in their achievement	1 - Reduce avoidable unplanned care utilisation across health settings through a focus on keeping people well	N/A	Continue to address health inequalities and deliver on the Core20PLUS5 approach Eliminate waits of over 65 weeks for elective care by March 2024 (except where patients choose to wait longer or in specific specialties)	Start date: April 2023

## Implementation Plan 23/24 Primary Care

No	Workstream / Project	Description	Related Population Outcome	Impact on Place Goals	Impact on West Yorkshire 10 Ambitions	Impact on NHS National Objective	Timescales for Implementation
PRI1	Optimising access to primary care	Implementation of the access recovery plan which will improve access to primary care through focussing on cloud-based telephony, reviewing models of care through capacity and demand. Roll out of new online consultation system.	N/A	1 - Reduce avoidable unplanned care utilisation across health settings through a focus on keeping people well	N/A	Make it easier for people to contact a GP practice, including by supporting general practice to ensure that everyone who needs an appointment with their GP practice gets one within two weeks	Start date: October 2022



No	Workstream / Project	Description	Related Population Outcome	Impact on Place Goals	Impact on West Yorkshire 10 Ambitions	Impact on NHS National Objective	Timescales for Implementation
PRI2	24/7 Integrated Primary Care Services	Enhanced Access Service (since October replacing GP Extended Access)	People's same day care needs are met wherever they present (if possible), and where they need to be cared for elsewhere, this feels seamless and integrated.	1 - Reduce avoidable unplanned care utilisation across health settings through a focus on keeping people well	N/A	Make it easier for people to contact a GP practice, including by supporting general practice to ensure that everyone who needs an appointment with their GP practice gets one within two weeks Continue on the trajectory to deliver 50 million more appointments in general practice by the end of March 2024	Start date: April 2023
PRI3	Annual health checks for people with LD	Focus on those patients who have not received an annual health check in previous 18 months (Quality Improvement Scheme)	N/A	2 - Increase early identification and intervention (of both risk factors and actual physical and mental illness)	10% reduction in the gap in life expectancy between people with mental health conditions, learning disabilities and / or autism	Ensure 75% of people aged over 14 on GP learning disability registers receive an annual health check and health action plan by March 2024	Start date: April 2023
PRI4	Dementia Diagnosis	Practices to review their dementia prevalence rate and identify patients at clinical risk of dementia and offer assessment and referral (Quality Improvement Scheme)	N/A	2 - Increase early identification and intervention (of both risk factors and actual physical and mental illness)	N/A	Recover the dementia diagnosis rate to 66.7%	Start date: April 2023
PRI5	Increasing the primary care workforce	Delivery of the Primary Care Workforce Action plan including increasing the number of Additional Roles Reimbursement Scheme (ARRS) employed workforce, developing recruitment and retention measures, supporting the health and wellbeing of the workforce to support increasing capacity of primary care services	N/A	1 - Reduce avoidable unplanned care utilisation across health settings through a focus on keeping people well	N/A	Continue to recruit 26,000 Additional Roles Reimbursement Scheme (ARRS) roles by the end of March 2024 Continue on the trajectory to deliver 50 million more appointments in general practice by the end of March 2024	Start date: April 2023
PRI6	Increase uptake of vaccinations and immunisations	Continue to support the delivery of all the vaccination programmes	N/A	2 - Increase early identification and intervention (of both risk factors and actual	N/A	N/A	Start date: N/A



No	Workstream / Project	Description	Related Population Outcome	Impact on Place Goals	Impact on West Yorkshire 10 Ambitions	Impact on NHS National Objective	Timescales for Implementation
	(including flu and covid)			physical and mental illness)			

## Implementation Plan 23/24 Same Day Response

No	Workstream / Project	Description	Related Population Outcome	Impact on Place Goals	Impact on West Yorkshire 10 Ambitions	Impact on NHS National Objective	Timescales for Implementation
SDR1	Same Day Response (reducing people attending A&E) - PCAL+ Creating a new single gateway that brings together the Primary Care Advice Line (PCAL) and the Single Point Urgent Referral (SPUR) & Yorkshire Ambulance Service (YAS) push model	Working with YAS in testing out their ability to identify and 'push' referral to Urgent Community Response (UCR) via SPUR as clinically triaged from the ambulance stack and then secondly assessing the impact of primary / community clinicians 'pulling' patients from the stack and providing an UCR response	People are easily able to access the service that can provide the most responsive and appropriate care to meet their unplanned sane day needs People's same day care needs are met wherever they present (if possible), and where they need to be cared for elsewhere, this feels seamless and integrated	1 - Reduce avoidable unplanned care utilisation across health settings through a focus on keeping people well	N/A	Improve A&E waiting times so that no less than 76% of patients are seen within 4 hours by March 2024 with further improvement in 2024/25 Reduce adult general and acute (G&A) bed occupancy to 92% or below	Start date: In progress
SDR2	Same Day Response (reducing people attending A&E) - Children Urgent Care	Paediatric ARI hub – Community Ambulatory Paediatric Service (CAPS) service aims to provide same day provision for children that have been clinically assessed/triaged as requiring face to face physical examination and present with respiratory symptoms	People are easily able to access the service that can provide the most responsive and appropriate care to meet their unplanned sane day needs People's same day care needs are met wherever they present (if possible), and where they need to	1 - Reduce avoidable unplanned care utilisation across health settings through a focus on keeping people well	N/A	Improve A&E waiting times so that no less than 76% of patients are seen within 4 hours by March 2024 with further improvement in 2024/25 Reduce adult general and acute (G&A) bed occupancy to 92% or below	Start date: December 2022



No	Workstream / Project	Description	Related Population Outcome	Impact on Place Goals	Impact on West Yorkshire 10 Ambitions	Impact on NHS National Objective	Timescales for Implementation
			be cared for elsewhere, this feels seamless and integrated				
SDR3	Same Day Response (reducing people attending A&E) - Maximise PCAL	Avoid unnecessary ED attendances by facilitating healthcare providers to get patients to the right place for their care sooner to enable better patient outcomes and experience. The service currently has access to approximately 50 same day emergency care pathways within LTHT	People are easily able to access the service that can provide the most responsive and appropriate care to meet their unplanned sane day needs People's same day care needs are met wherever they present (if possible), and where they need to be cared for elsewhere, this feels seamless and integrated	1 - Reduce avoidable unplanned care utilisation across health settings through a focus on keeping people well	N/A	Improve A&E waiting times so that no less than 76% of patients are seen within 4 hours by March 2024 with further improvement in 2024/25	Start date: In progress
SDR4	Same Day Response (reducing people attending A&E) – Developing Same Day Emergency Care (SDEC)	Same Day Emergency Care (SDEC) aims to reduce admissions and ED attendances by providing timely assessment, diagnosis and treatment, improving patient experience and care.	People are easily able to access the service that can provide the most responsive and appropriate care to meet their unplanned same day needs People's same day care needs are met wherever they present (if possible), and where they need to be cared for elsewhere, this feels seamless and integrated	1 - Reduce avoidable unplanned care utilisation across health settings through a focus on keeping people well	N/A	Improve A&E waiting times so that no less than 76% of patients are seen within 4 hours by March 2024 with further improvement in 2024/25 Improve category 2 ambulance response times to an average of 30 minutes across 2023/24, with further improvement towards pre-pandemic levels in 2024/25	Start date: In progress



No	Workstream / Project	Description	Related Population Outcome	Impact on Place Goals	Impact on West Yorkshire 10 Ambitions	Impact on NHS National Objective	Timescales for Implementation
			Care is high quality, person- centred, and appropriate to people's same day care needs now, whilst considering how these might change in the future				
SDR5	Urgent community response	Enhanced Community Response is to deliver urgent community response services aiming to reduce disruption to people's lives via alternatives to Emergency Department (ED) attendance/admissions to hospital; shorten length of stay. Workstreams include: • Same Day elements - 2- Hour Crisis Response offer, Telecare Rapid Falls Response • Virtual Wards (Hospital	People are easily able to access the service that can provide the most responsive and appropriate care to meet their unplanned sane day needs People's same day care needs are met wherever they present (if possible), and where they need to be cared for elsewhere, this feels seamless and integrated	1 - Reduce avoidable unplanned care utilisation across health settings through a focus on keeping people well	N/A	Improve A&E waiting times so that no less than 76% of patients are seen within 4 hours by March 2024 with further improvement in 2024/25 Reduce adult general and acute (G&A) bed occupancy to 92% or below Consistently meet or exceed the 70% 2- hour urgent community response (UCR) standard	Start date: In progress
SDR6	BARCA High Volume Service User Service	The BOST service works with service users and providers to identify the root cause of urgent and same day services high volume service use and work to resolve these causes. The exact intervention(s) needed for each individual cannot be prescribed (due to the potentially diverse requirements), but the focus should be on reducing UEC usage and overall system spend on this group of service users.	People are easily able to access the service that can provide the most responsive and appropriate care to meet their unplanned sane day needs People's same day care needs are met wherever they present (if possible), and where they need to	1 - Reduce avoidable unplanned care utilisation across health settings through a focus on keeping people well	N/A	Improve A&E waiting times so that no less than 76% of patients are seen within 4 hours by March 2024 with further improvement in 2024/25	Start date: In progress



No	Workstream / Project	Description	Related Population Outcome	Impact on Place Goals	Impact on West Yorkshire 10 Ambitions	Impact on NHS National Objective	Timescales for Implementation
			be cared for elsewhere, this feels seamless and integrated				